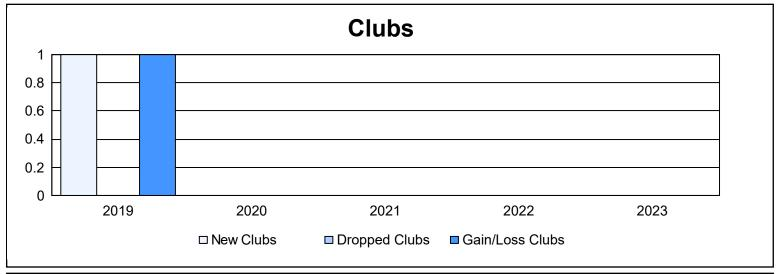
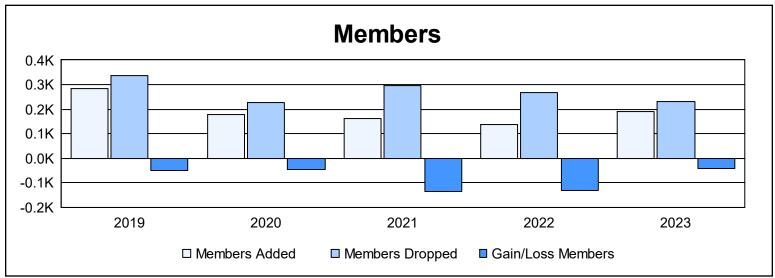
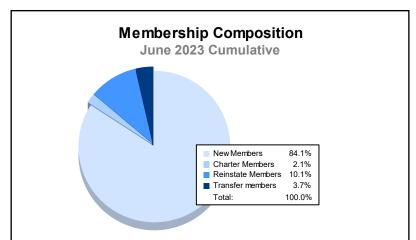
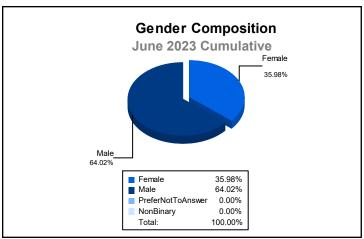
District 300C 3 As of June 2023 Cumulative

Year	New Clubs	Dropped Clubs	Gain/ Loss Clubs	New Members	Charter Members	Reinstate Members	Transfer Members	Total Member Added	Total Members Dropped	Gain/ Loss Members
2018-2019	1	0	1	222	30	28	5	285	335	-50
2019-2020	0	0	0	165	0	11	2	178	226	-48
2020-2021	0	0	0	136	2	9	13	160	296	-136
2021-2022	0	0	0	111	0	19	6	136	266	-130
2022-2023	0	0	0	159	4	19	7	189	232	-43
Average	0	0	0	159	7	17	7	190	271	-81









MBR0065 Page 2 of 2 6/14/2024 0:46:46AM