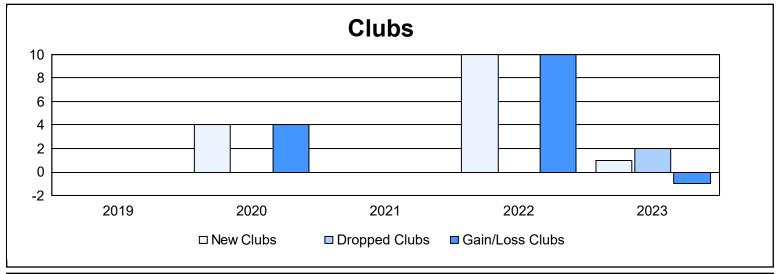
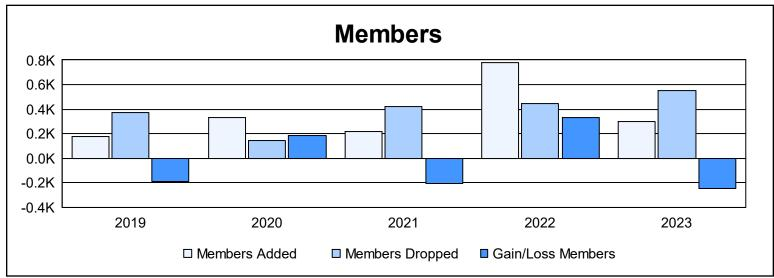
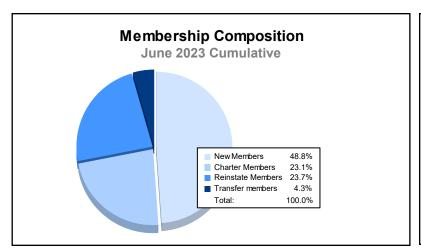
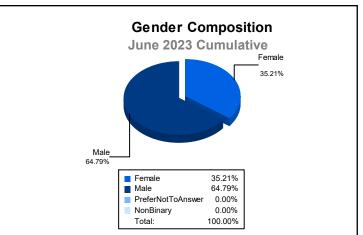
District 300D 1 As of June 2023 Cumulative

Year	New Clubs	Dropped Clubs	Gain/ Loss Clubs	New Members	Charter Members	Reinstate Members	Transfer Members	Total Member Added	Total Members Dropped	Gain/ Loss Members
2018-2019	0	0	0	157	2	14	4	177	370	-193
2019-2020	4	0	4	169	136	8	15	328	141	187
2020-2021	0	0	0	199	2	12	3	216	423	-207
2021-2022	10	0	10	408	297	67	7	779	447	332
2022-2023	1	2	-1	146	69	71	13	299	548	-249
Average	3	0	3	216	101	34	8	360	386	-26









MBR0065 Page 2 of 2 6/14/2024 0:47:07AM