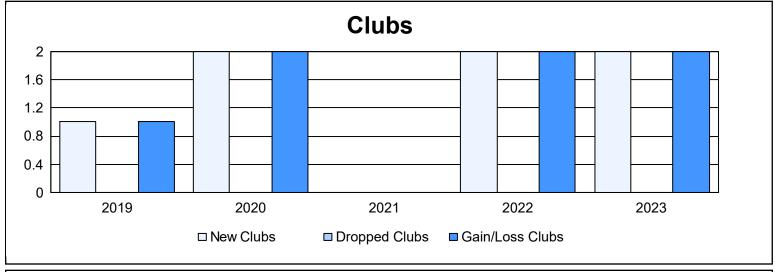
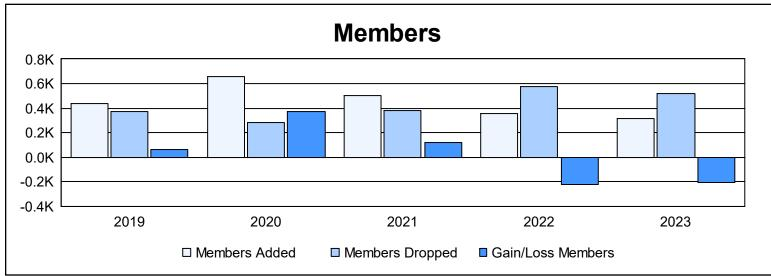
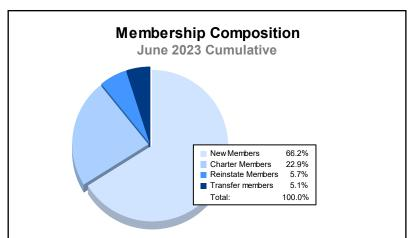
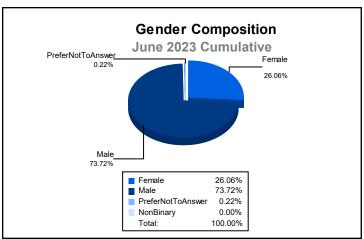
District 300E 5 As of June 2023 Cumulative

Year	New Clubs	Dropped Clubs	Gain/ Loss Clubs	New Members	Charter Members	Reinstate Members	Transfer Members	Total Member Added	Total Members Dropped	Gain/ Loss Members
2018-2019	1	0	1	363	44	22	9	438	376	62
2019-2020	2	0	2	470	82	92	11	655	279	376
2020-2021	0	0	0	464	4	16	16	500	381	119
2021-2022	2	0	2	223	79	28	26	356	575	-219
2022-2023	2	0	2	208	72	18	16	314	518	-204
Average	1	0	1	346	56	35	16	453	426	27









MBR0065 Page 2 of 2 6/14/2024 0:46:44AM