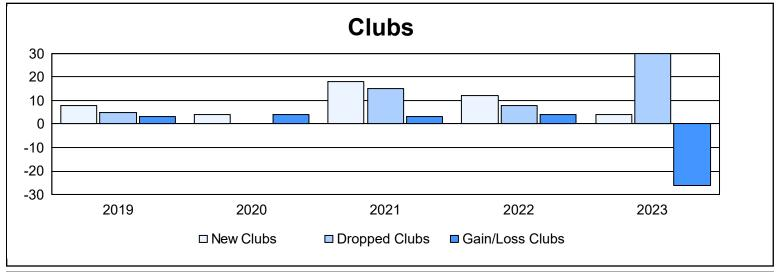
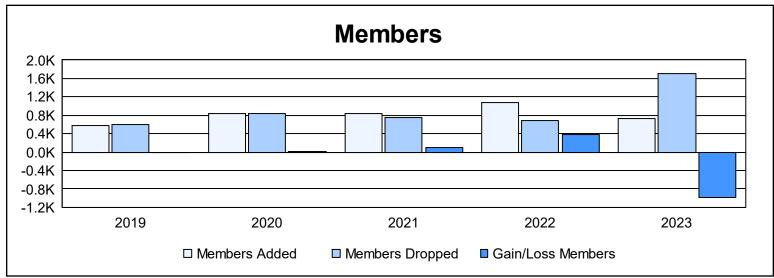
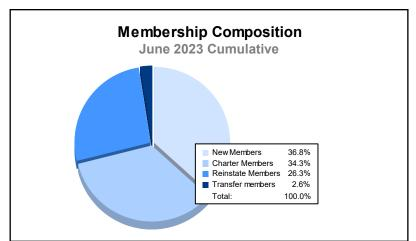
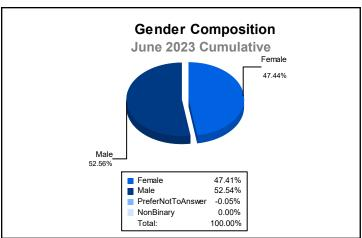
District 301 E As of June 2023 Cumulative

Year	New Clubs	Dropped Clubs	Gain/ Loss Clubs	New Members	Charter Members	Reinstate Members	Transfer Members	Total Member Added	Total Members Dropped	Gain/ Loss Members
2018-2019	8	5	3	305	202	68	8	583	595	-12
2019-2020	4	0	4	295	295	254	1	845	832	13
2020-2021	18	15	3	422	409	10	1	842	743	99
2021-2022	12	8	4	338	606	71	61	1,076	688	388
2022-2023	4	30	-26	268	250	192	19	729	1,713	-984
Average	9	12	-2	326	352	119	18	815	914	-99









MBR0065 Page 2 of 2 6/14/2024 0:44:31AM