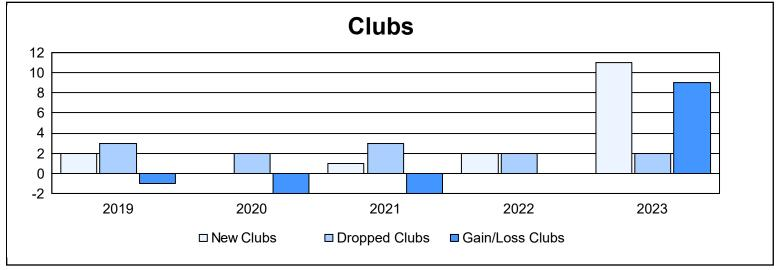
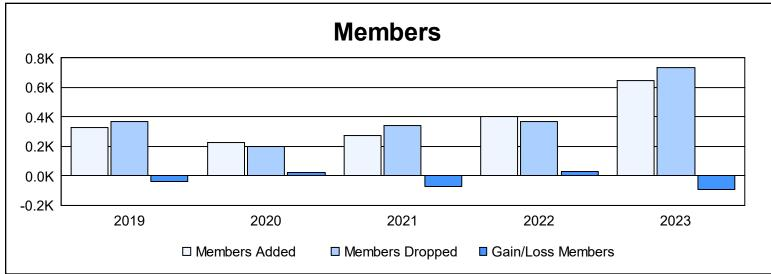
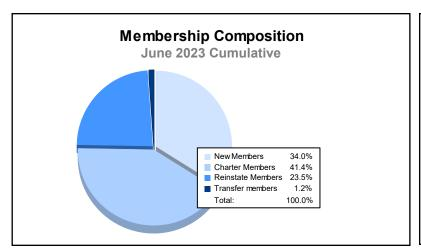
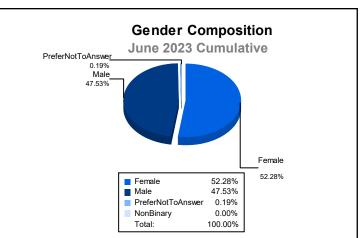
District 301D1 As of June 2023 Cumulative

Year	New Clubs	Dropped Clubs	Gain/ Loss Clubs	New Members	Charter Members	Reinstate Members	Transfer Members	Total Member Added	Total Members Dropped	Gain/ Loss Members
2018-2019	2	3	-1	247	54	21	7	329	367	-38
2019-2020	0	2	-2	199	4	18	2	223	202	21
2020-2021	1	3	-2	202	26	43	1	272	341	-69
2021-2022	2	2	0	272	83	42	4	401	372	29
2022-2023	11	2	9	220	268	152	8	648	738	-90
Average	3	2	1	228	87	55	4	375	404	-29









MBR0065 Page 2 of 2 6/14/2024 0:45:10AM