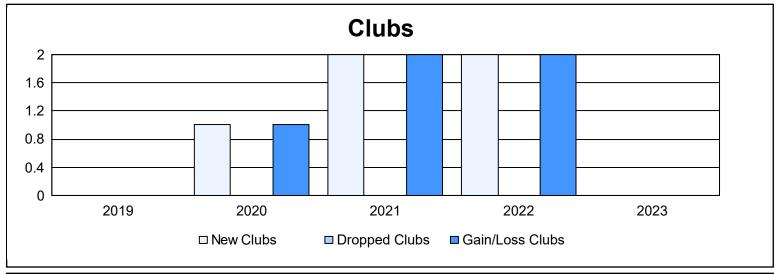
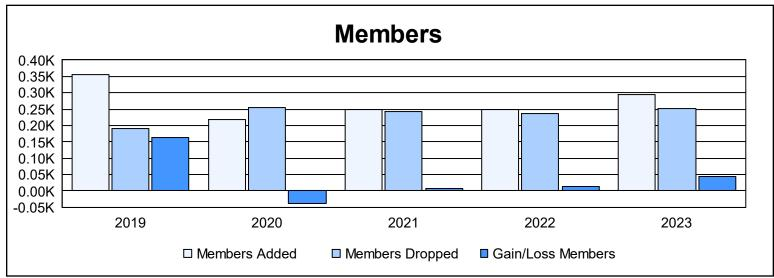
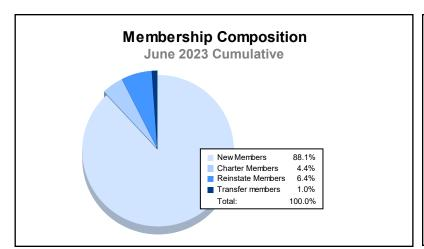
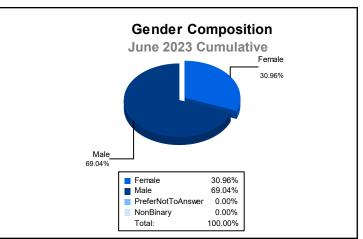
District 308 B3 As of June 2023 Cumulative

Year	New Clubs	Dropped Clubs	Gain/ Loss Clubs	New Members	Charter Members	Reinstate Members	Transfer Members	Total Member Added	Total Members Dropped	Gain/ Loss Members
2018-2019	0	0	0	276	17	10	53	356	192	164
2019-2020	1	0	1	164	36	11	6	217	256	-39
2020-2021	2	0	2	178	50	9	12	249	243	6
2021-2022	2	0	2	150	60	35	4	249	235	14
2022-2023	0	0	0	260	13	19	3	295	251	44
Average	1	0	1	206	35	17	16	273	235	38









MBR0065 Page 2 of 2 6/14/2024 0:47:01AM