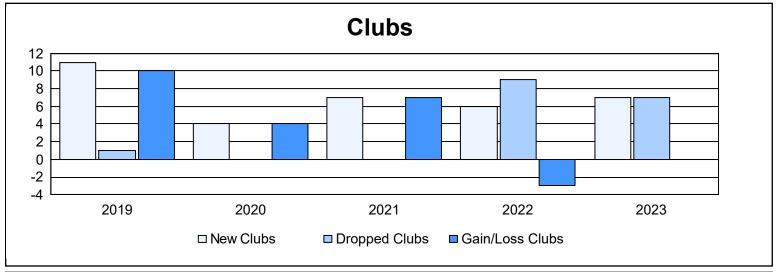
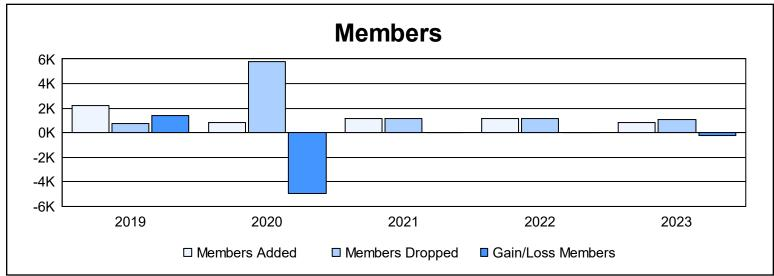
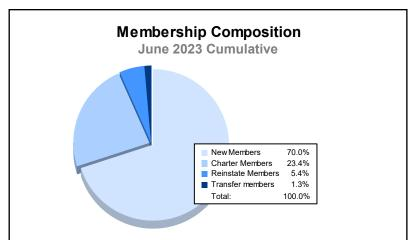
District 324 E

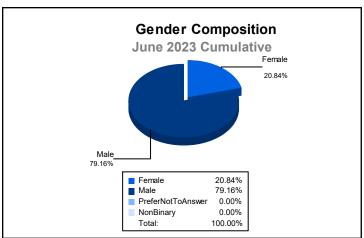
As of June 2023 Cumulative

Year	New Clubs	Dropped Clubs	Gain/ Loss Clubs	New Members	Charter Members	Reinstate Members	Transfer Members	Total Member Added	Total Members Dropped	Gain/ Loss Members
2018-2019	11	1	10	1,857	317	12	2	2,188	770	1,418
2019-2020	4	0	4	557	116	133	34	840	5,780	-4,940
2020-2021	7	0	7	819	220	94	23	1,156	1,159	-3
2021-2022	6	9	-3	851	183	69	10	1,113	1,124	-11
2022-2023	7	7	0	587	196	45	11	839	1,076	-237
Average	7	3	4	934	206	71	16	1,227	1,982	-755









MBR0065 Page 2 of 2 6/14/2024 0:46:44AM