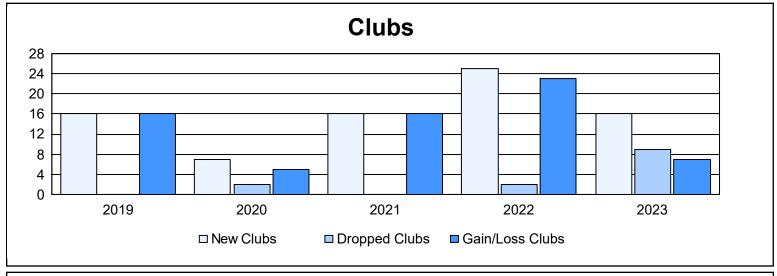
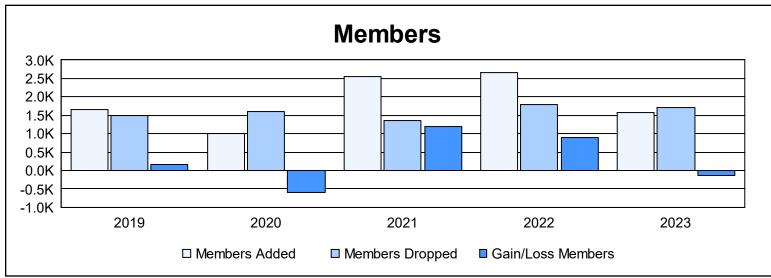
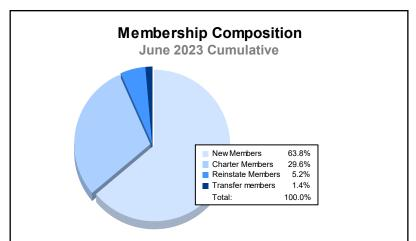
District 324 F

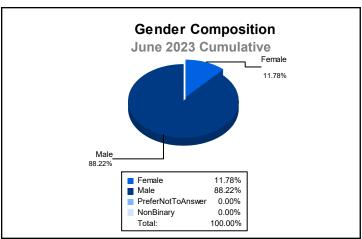
As of June 2023 Cumulative

Year	New Clubs	Dropped Clubs	Gain/ Loss Clubs	New Members	Charter Members	Reinstate Members	Transfer Members	Total Member Added	Total Members Dropped	Gain/ Loss Members
2018-2019	16	0	16	836	651	157	9	1,653	1,495	158
2019-2020	7	2	5	523	265	198	19	1,005	1,599	-594
2020-2021	16	0	16	1,804	562	158	36	2,560	1,358	1,202
2021-2022	25	2	23	1,725	783	116	46	2,670	1,780	890
2022-2023	16	9	7	998	463	82	22	1,565	1,710	-145
Average	16	3	13	1,177	545	142	26	1,891	1,588	302









MBR0065 Page 2 of 2 6/14/2024 0:46:42AM