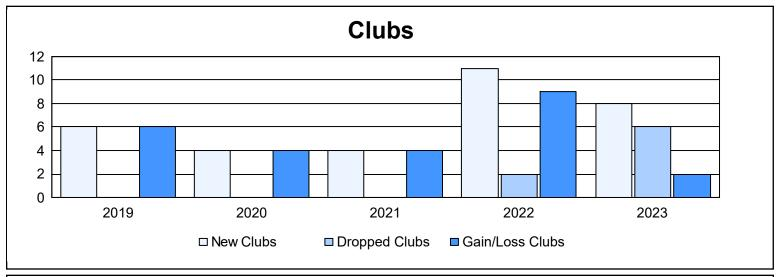
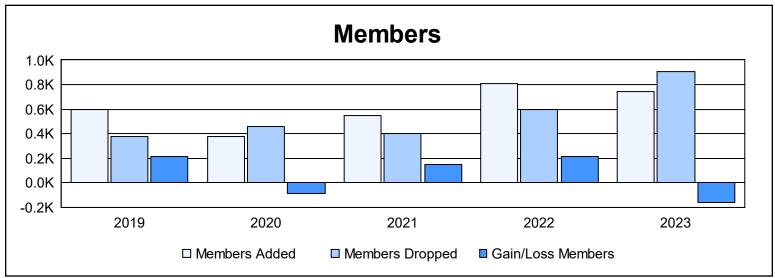
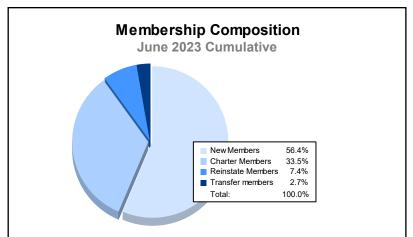
District 324 G

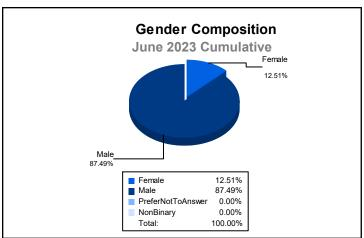
As of June 2023 Cumulative

Year	New Clubs	Dropped Clubs	Gain/ Loss Clubs	New Members	Charter Members	Reinstate Members	Transfer Members	Total Member Added	Total Members Dropped	Gain/ Loss Members
2018-2019	6	0	6	422	139	22	11	594	379	215
2019-2020	4	0	4	257	92	5	19	373	459	-86
2020-2021	4	0	4	410	103	21	17	551	401	150
2021-2022	11	2	9	509	274	14	11	808	596	212
2022-2023	8	6	2	419	249	55	20	743	903	-160
Average	7	2	5	403	171	23	16	614	548	66









MBR0065 Page 2 of 2 6/14/2024 0:46:46AM