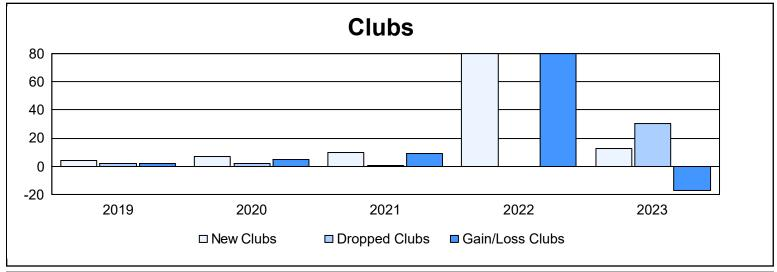
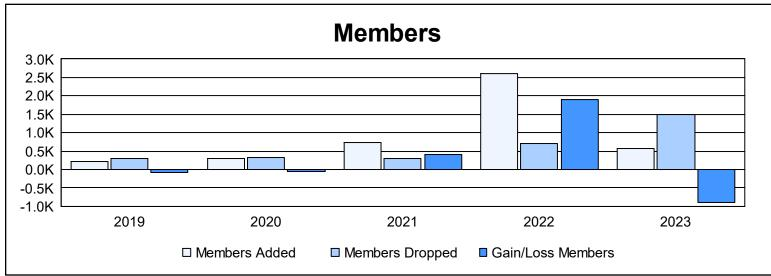
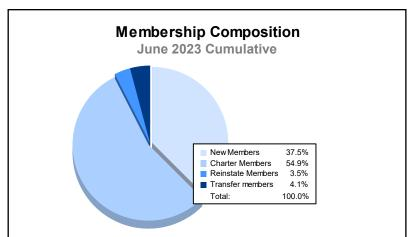
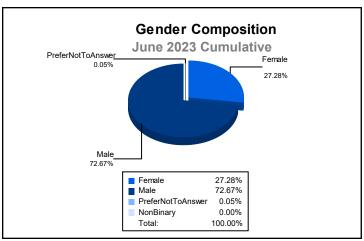
District 325 R As of June 2023 Cumulative

Year	New Clubs	Dropped Clubs	Gain/ Loss Clubs	New Members	Charter Members	Reinstate Members	Transfer Members	Total Member Added	Total Members Dropped	Gain/ Loss Members
2018-2019	4	2	2	115	95	5	1	216	287	-71
2019-2020	7	2	5	111	181	2	1	295	338	-43
2020-2021	10	1	9	452	254	13	4	723	310	413
2021-2022	80	0	80	544	2,033	24	11	2,612	702	1,910
2022-2023	13	30	-17	217	318	20	24	579	1,488	-909
Average	23	7	16	288	576	13	8	885	625	260









MBR0065 Page 2 of 2 6/14/2024 0:47:10AM