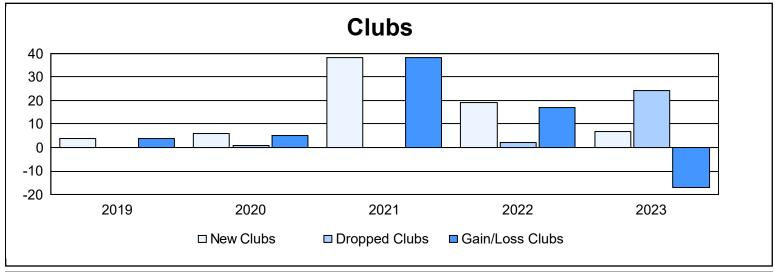
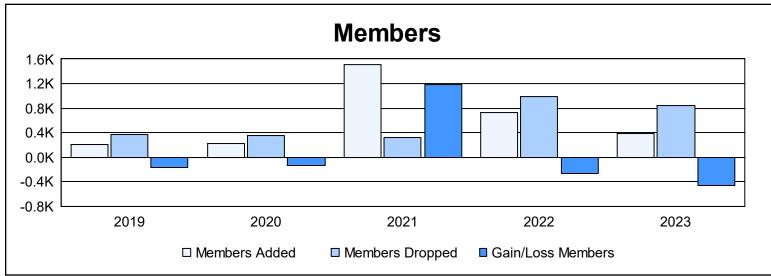
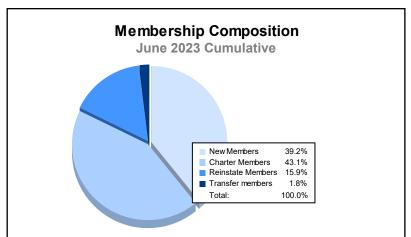
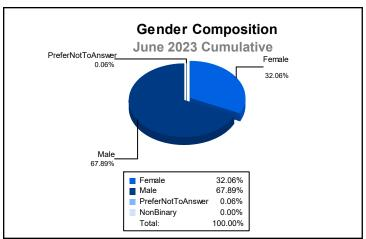
District 325 S As of June 2023 Cumulative

Year	New Clubs	Dropped Clubs	Gain/ Loss Clubs	New Members	Charter Members	Reinstate Members	Transfer Members	Total Member Added	Total Members Dropped	Gain/ Loss Members
2018-2019	4	0	4	99	89	8	5	201	375	-174
2019-2020	6	1	5	79	142	9	1	231	360	-129
2020-2021	38	0	38	605	899	5	2	1,511	327	1,184
2021-2022	19	2	17	296	419	14	4	733	993	-260
2022-2023	7	24	-17	150	165	61	7	383	842	-459
Average	15	5	9	246	343	19	4	612	579	32









MBR0065 Page 2 of 2 6/14/2024 0:47:15AM