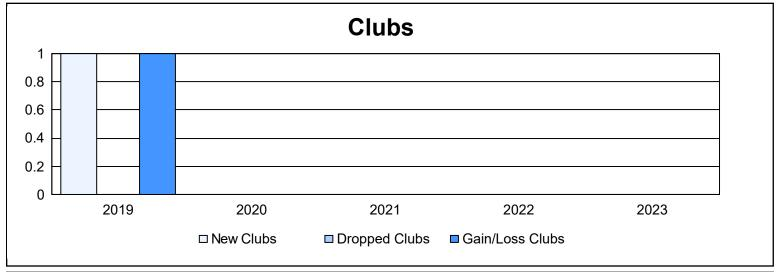
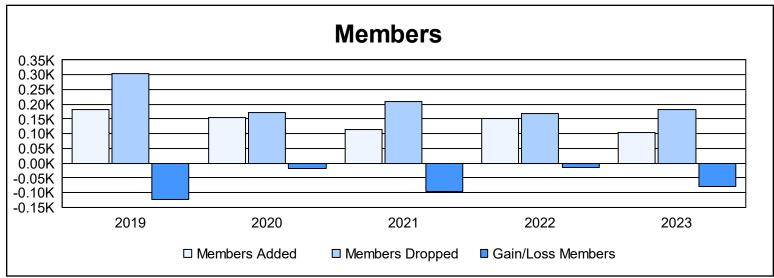
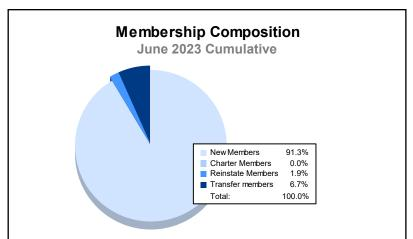
District 33 K

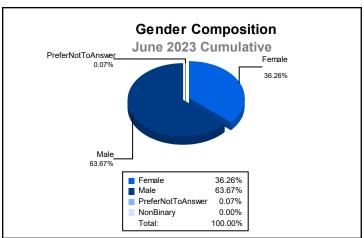
As of June 2023 Cumulative

Year	New Clubs	Dropped Clubs	Gain/ Loss Clubs	New Members	Charter Members	Reinstate Members	Transfer Members	Total Member Added	Total Members Dropped	Gain/ Loss Members
2018-2019	1	0	1	144	23	6	8	181	305	-124
2019-2020	0	0	0	132	3	9	12	156	173	-17
2020-2021	0	0	0	69	1	34	9	113	209	-96
2021-2022	0	0	0	141	0	4	8	153	167	-14
2022-2023	0	0	0	95	0	2	7	104	183	-79
Average	0	0	0	116	5	11	9	141	207	-66









MBR0065 Page 2 of 2 6/14/2024 0:45:09AM