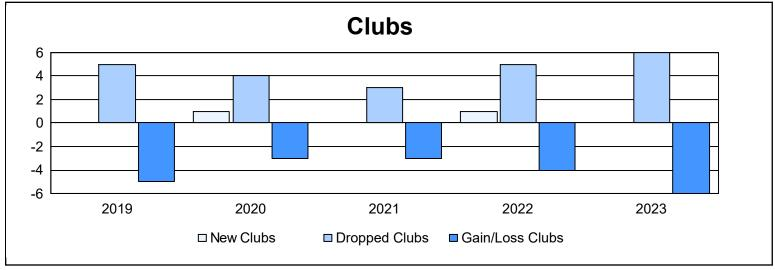
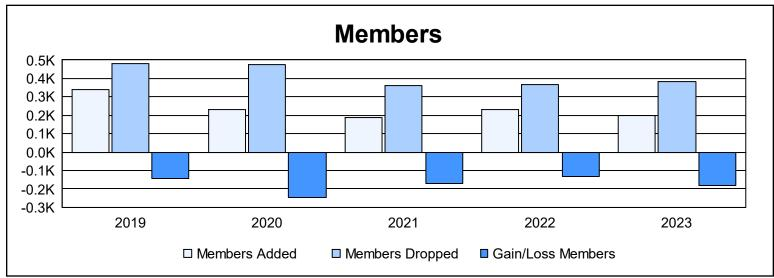
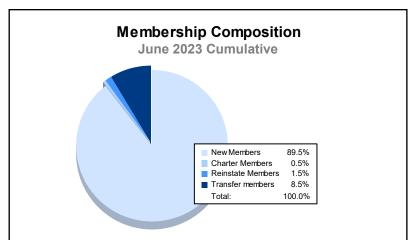
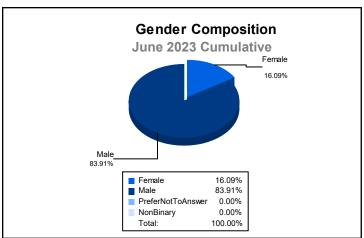
District 330 B As of June 2023 Cumulative

Year	New Clubs	Dropped Clubs	Gain/ Loss Clubs	New Members	Charter Members	Reinstate Members	Transfer Members	Total Member Added	Total Members Dropped	Gain/ Loss Members
2018-2019	0	5	-5	321	0	12	7	340	482	-142
2019-2020	1	4	-3	189	21	5	15	230	478	-248
2020-2021	0	3	-3	177	0	7	5	189	359	-170
2021-2022	1	5	-4	186	27	10	7	230	365	-135
2022-2023	0	6	-6	179	1	3	17	200	384	-184
Average	0	5	-4	210	10	7	10	238	414	-176









MBR0065 Page 2 of 2 6/14/2024 0:44:56AM