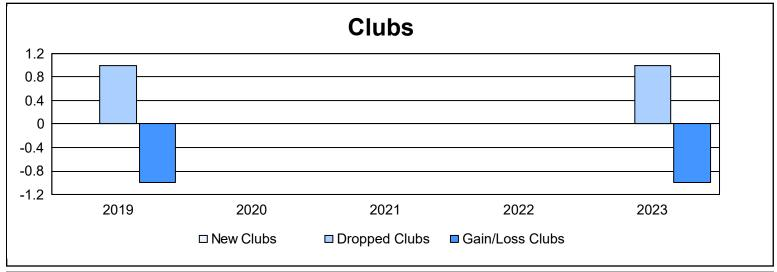
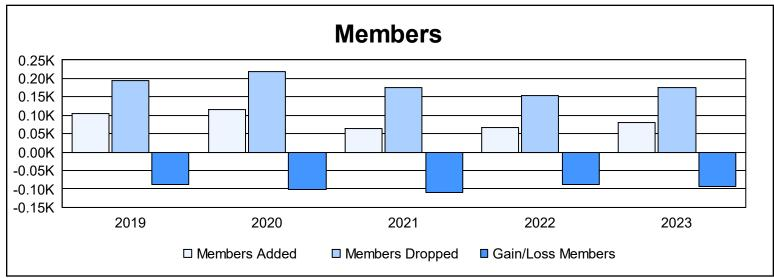
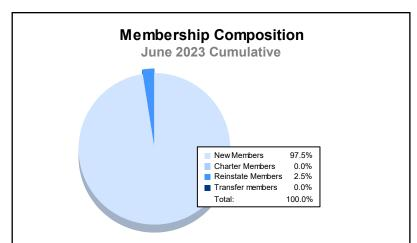
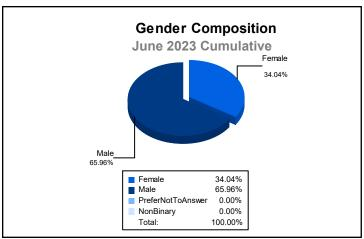
District 332 B As of June 2023 Cumulative

Year	New Clubs	Dropped Clubs	Gain/ Loss Clubs	New Members	Charter Members	Reinstate Members	Transfer Members	Total Member Added	Total Members Dropped	Gain/ Loss Members
2018-2019	0	1	-1	101	0	3	1	105	194	-89
2019-2020	0	0	0	105	0	2	9	116	218	-102
2020-2021	0	0	0	62	0	2	0	64	174	-110
2021-2022	0	0	0	65	0	1	1	67	154	-87
2022-2023	0	1	-1	79	0	2	0	81	175	-94
Average	0	0	0	82	0	2	2	87	183	-96









MBR0065 Page 2 of 2 6/14/2024 0:45:00AM