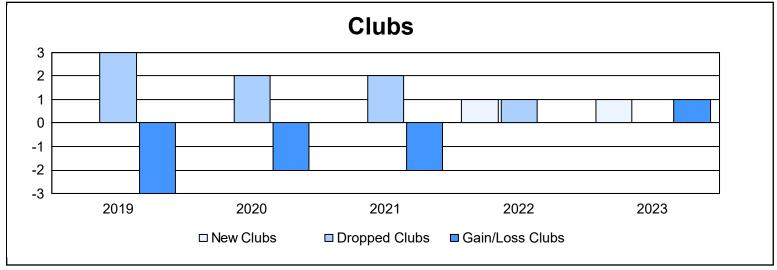
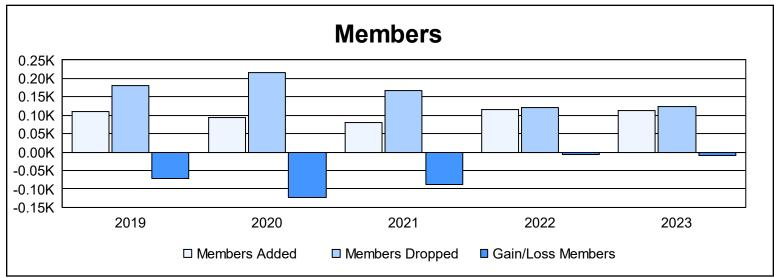
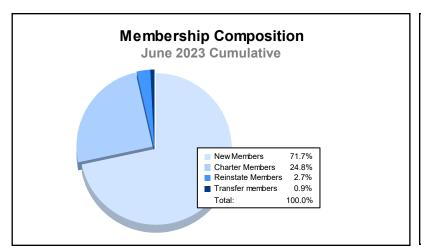
District 332 C

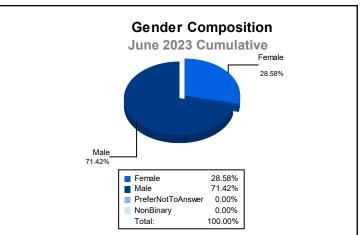
As of June 2023 Cumulative

Year	New Clubs	Dropped Clubs	Gain/ Loss Clubs	New Members	Charter Members	Reinstate Members	Transfer Members	Total Member Added	Total Members Dropped	Gain/ Loss Members
2018-2019	0	3	-3	92	0	2	16	110	182	-72
2019-2020	0	2	-2	88	0	0	5	93	215	-122
2020-2021	0	2	-2	72	3	4	1	80	168	-88
2021-2022	1	1	0	84	30	0	1	115	122	-7
2022-2023	1	0	1	81	28	3	1	113	123	-10
Average	0	2	-1	83	12	2	5	102	162	-60









MBR0065 Page 2 of 2 6/14/2024 0:44:58AM