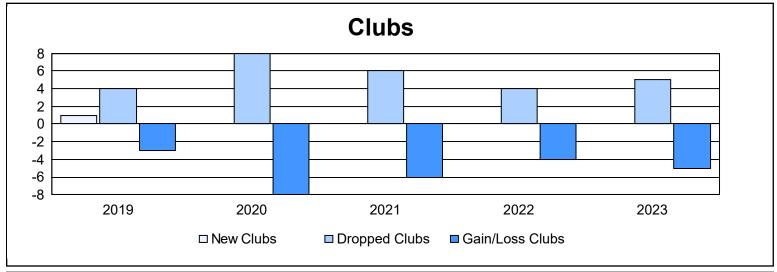
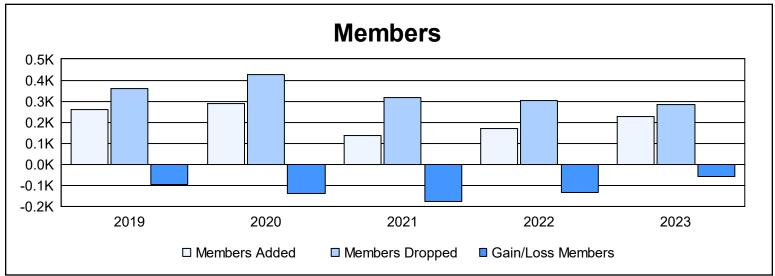
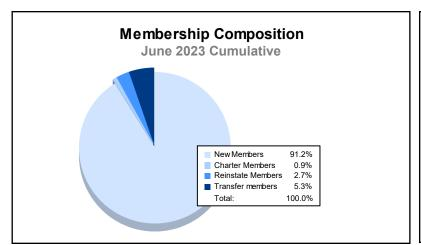
District 333 C

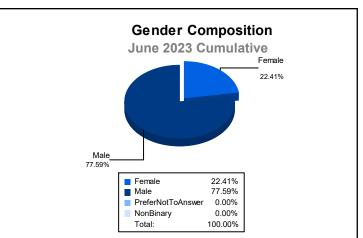
As of June 2023 Cumulative

Year	New Clubs	Dropped Clubs	Gain/ Loss Clubs	New Members	Charter Members	Reinstate Members	Transfer Members	Total Member Added	Total Members Dropped	Gain/ Loss Members
2018-2019	1	4	-3	214	25	6	15	260	358	-98
2019-2020	0	8	-8	233	6	11	39	289	427	-138
2020-2021	0	6	-6	127	2	3	6	138	317	-179
2021-2022	0	4	-4	155	2	6	8	171	304	-133
2022-2023	0	5	-5	206	2	6	12	226	283	-57
Average	0	5	-5	187	7	6	16	217	338	-121









MBR0065 Page 2 of 2 6/14/2024 0:45:30AM