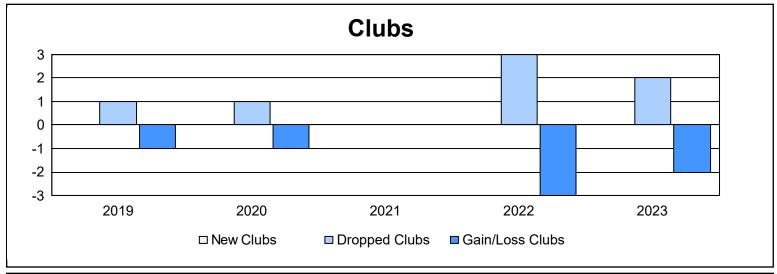
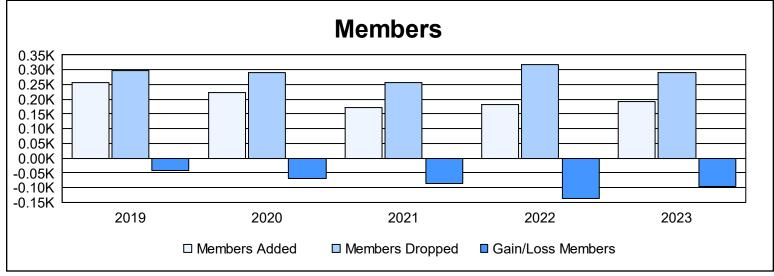
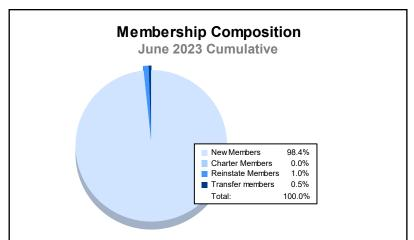
District 334 C

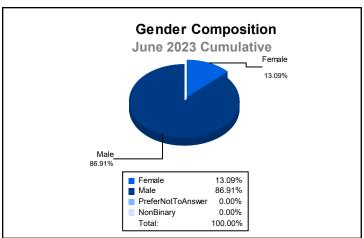
As of June 2023 Cumulative

Year	New Clubs	Dropped Clubs	Gain/ Loss Clubs	New Members	Charter Members	Reinstate Members	Transfer Members	Total Member Added	Total Members Dropped	Gain/ Loss Members
2018-2019	0	1	-1	243	0	1	11	255	296	-41
2019-2020	0	1	-1	215	0	2	4	221	291	-70
2020-2021	0	0	0	162	0	4	5	171	258	-87
2021-2022	0	3	-3	176	0	4	3	183	319	-136
2022-2023	0	2	-2	190	0	2	1	193	290	-97
Average	0	1	-1	197	0	3	5	205	291	-86









MBR0065 Page 2 of 2 6/14/2024 0:45:06AM