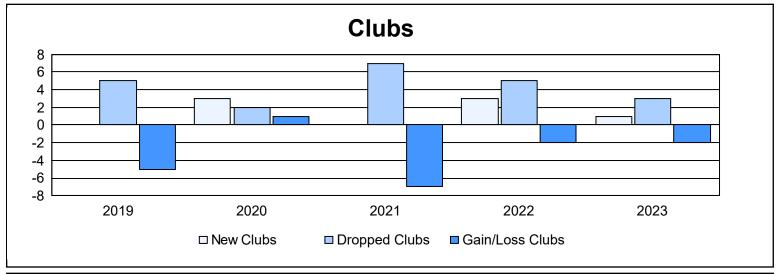
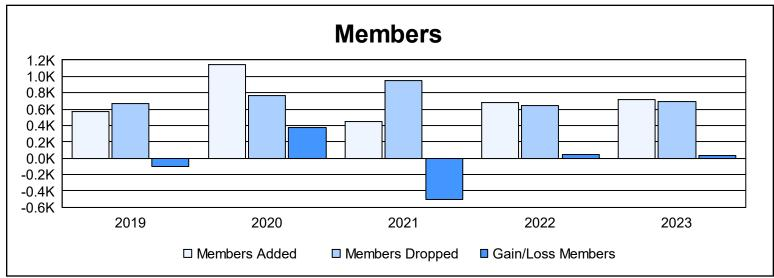
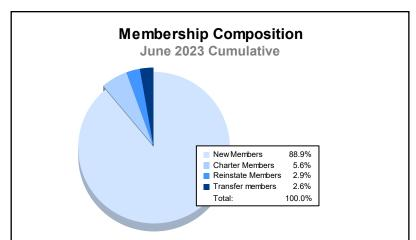
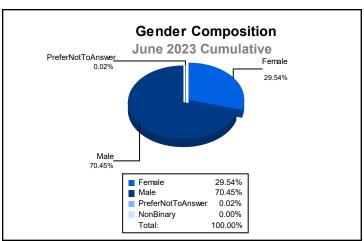
District 335 B As of June 2023 Cumulative

Year	New Clubs	Dropped Clubs	Gain/ Loss Clubs	New Members	Charter Members	Reinstate Members	Transfer Members	Total Member Added	Total Members Dropped	Gain/ Loss Members
2018-2019	0	5	-5	556	0	8	9	573	672	-99
2019-2020	3	2	1	987	76	49	29	1,141	765	376
2020-2021	0	7	-7	375	7	13	49	444	951	-507
2021-2022	3	5	-2	565	88	8	21	682	638	44
2022-2023	1	3	-2	638	40	21	19	718	688	30
Average	1	4	-3	624	42	20	25	712	743	-31









MBR0065 Page 2 of 2 6/14/2024 0:45:30AM