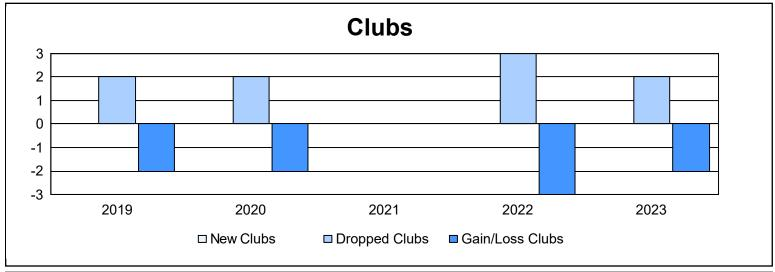
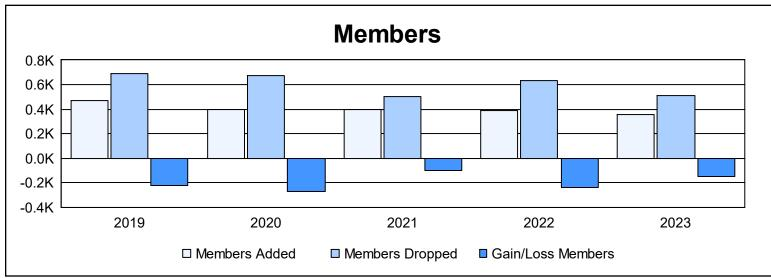
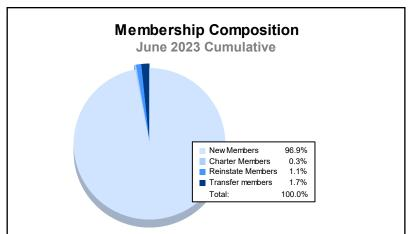
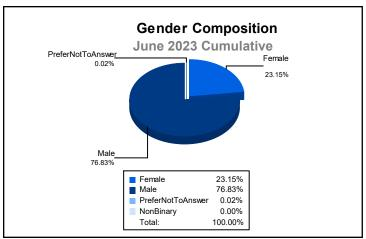
District 336 A As of June 2023 Cumulative

Year	New Clubs	Dropped Clubs	Gain/ Loss Clubs	New Members	Charter Members	Reinstate Members	Transfer Members	Total Member Added	Total Members Dropped	Gain/ Loss Members
2018-2019	0	2	-2	436	0	10	24	470	690	-220
2019-2020	0	2	-2	372	1	10	16	399	674	-275
2020-2021	0	0	0	380	0	11	4	395	499	-104
2021-2022	0	3	-3	370	4	8	10	392	629	-237
2022-2023	0	2	-2	348	1	4	6	359	508	-149
Average	0	2	-2	381	1	9	12	403	600	-197









MBR0065 Page 2 of 2 6/14/2024 0:45:07AM