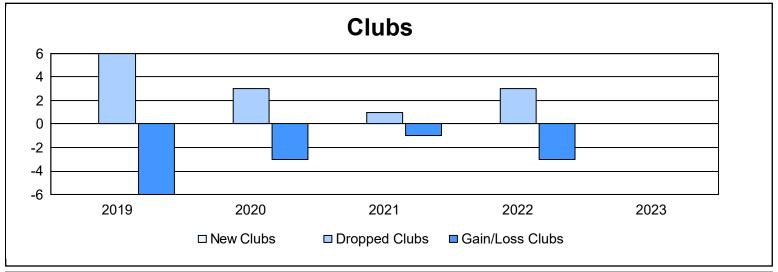
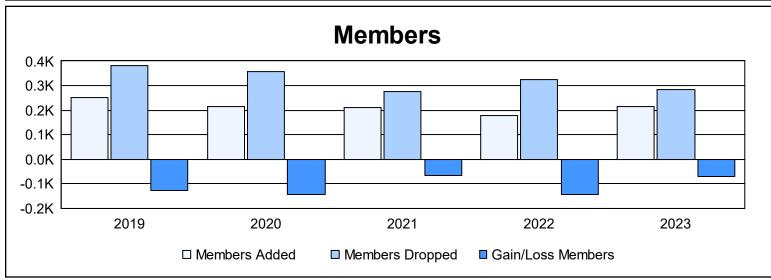
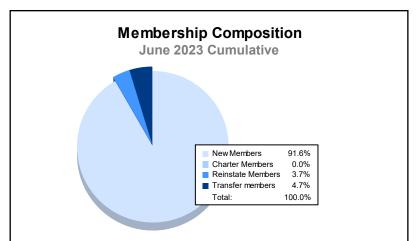
District 336 C

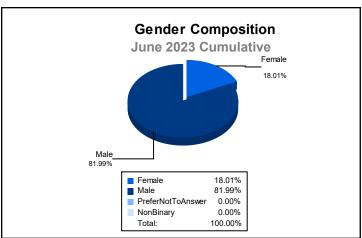
As of June 2023 Cumulative

Year	New Clubs	Dropped Clubs	Gain/ Loss Clubs	New Members	Charter Members	Reinstate Members	Transfer Members	Total Member Added	Total Members Dropped	Gain/ Loss Members
2018-2019	0	6	-6	240	0	6	6	252	380	-128
2019-2020	0	3	-3	196	1	1	17	215	358	-143
2020-2021	0	1	-1	193	0	3	15	211	277	-66
2021-2022	0	3	-3	173	0	3	3	179	324	-145
2022-2023	0	0	0	196	0	8	10	214	285	-71
Average	0	3	-3	200	0	4	10	214	325	-111









MBR0065 Page 2 of 2 6/14/2024 0:45:13AM