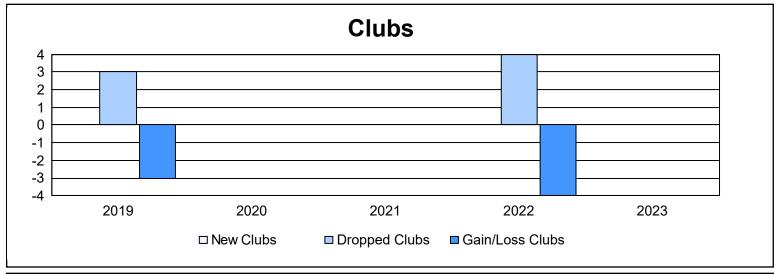
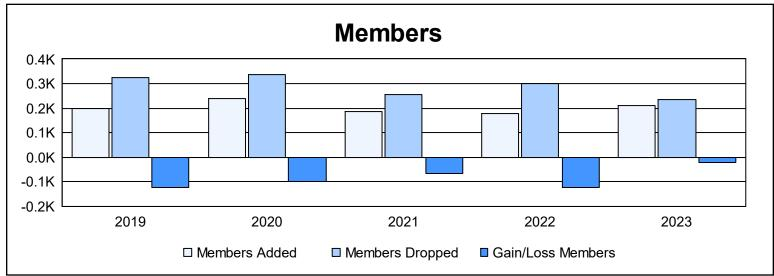
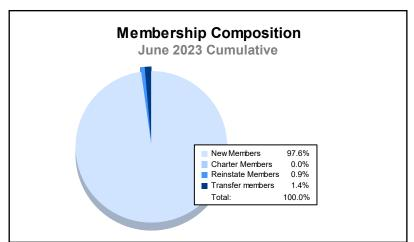
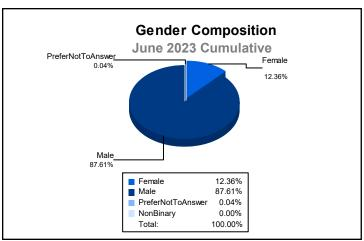
District 336 D As of June 2023 Cumulative

Year	New Clubs	Dropped Clubs	Gain/ Loss Clubs	New Members	Charter Members	Reinstate Members	Transfer Members	Total Member Added	Total Members Dropped	Gain/ Loss Members
2018-2019	0	3	-3	190	0	1	9	200	324	-124
2019-2020	0	0	0	231	0	2	5	238	336	-98
2020-2021	0	0	0	179	0	4	5	188	255	-67
2021-2022	0	4	-4	157	2	3	15	177	301	-124
2022-2023	0	0	0	207	0	2	3	212	235	-23
Average	0	1	-1	193	0	2	7	203	290	-87









MBR0065 Page 2 of 2 6/14/2024 0:45:03AM