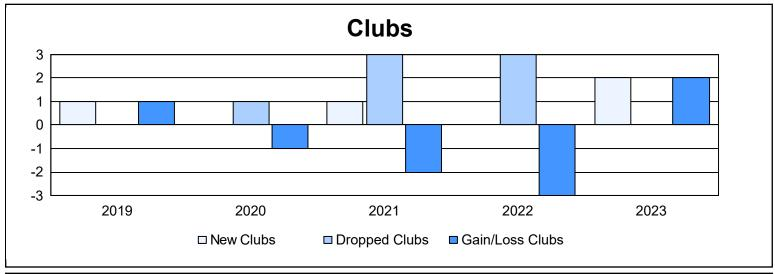
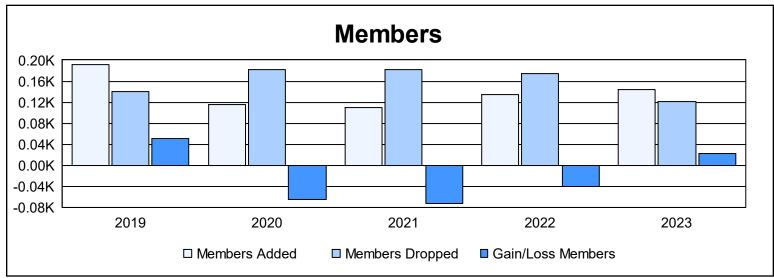
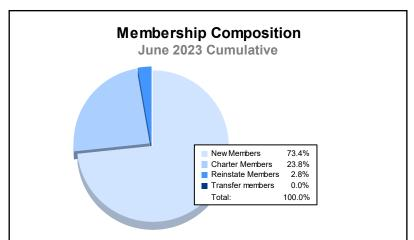
District 34 C

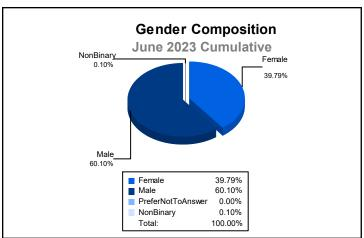
As of June 2023 Cumulative

Year	New Clubs	Dropped Clubs	Gain/ Loss Clubs	New Members	Charter Members	Reinstate Members	Transfer Members	Total Member Added	Total Members Dropped	Gain/ Loss Members
2018-2019	1	0	1	153	32	4	3	192	141	51
2019-2020	0	1	-1	96	8	5	6	115	181	-66
2020-2021	1	3	-2	63	33	3	10	109	182	-73
2021-2022	0	3	-3	125	1	2	6	134	174	-40
2022-2023	2	0	2	105	34	4	0	143	121	22
Average	1	1	-1	108	22	4	5	139	160	-21









MBR0065 Page 2 of 2 6/14/2024 0:46:36AM