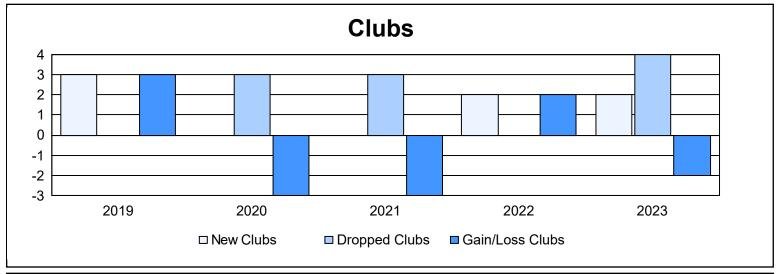
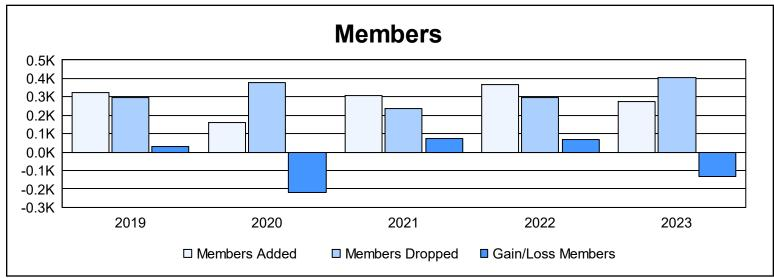
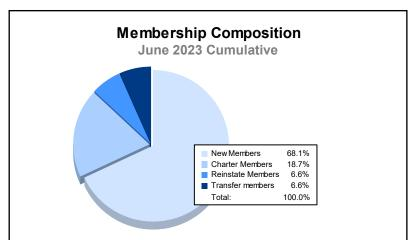
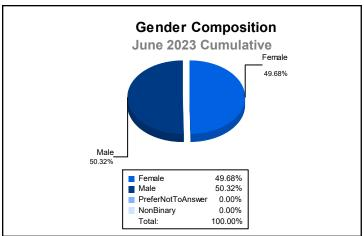
District 35 N As of June 2023 Cumulative

Year	New Clubs	Dropped Clubs	Gain/ Loss Clubs	New Members	Charter Members	Reinstate Members	Transfer Members	Total Member Added	Total Members Dropped	Gain/ Loss Members
2018-2019	3	0	3	167	112	34	13	326	294	32
2019-2020	0	3	-3	122	9	17	10	158	380	-222
2020-2021	0	3	-3	268	5	21	15	309	238	71
2021-2022	2	0	2	260	75	22	9	366	297	69
2022-2023	2	4	-2	186	51	18	18	273	403	-130
Average	1	2	-1	201	50	22	13	286	322	-36









MBR0065 Page 2 of 2 6/14/2024 0:46:59AM