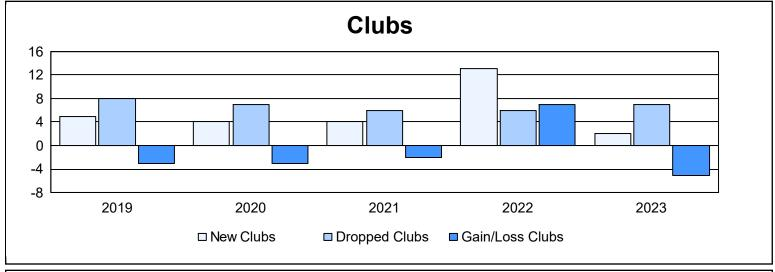
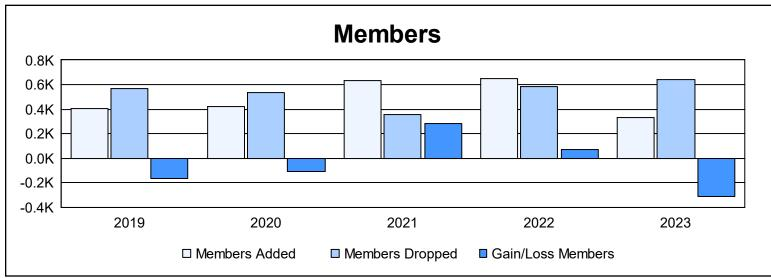
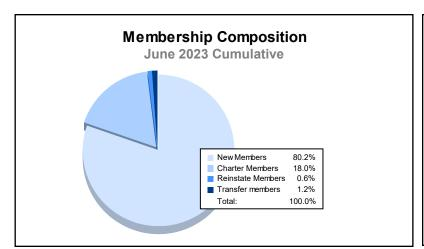
District 354 C

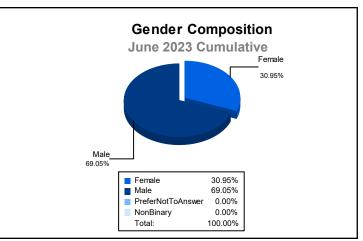
As of June 2023 Cumulative

Year	New Clubs	Dropped Clubs	Gain/ Loss Clubs	New Members	Charter Members	Reinstate Members	Transfer Members	Total Member Added	Total Members Dropped	Gain/ Loss Members
2018-2019	5	8	-3	275	107	18	7	407	571	-164
2019-2020	4	7	-3	214	173	22	14	423	534	-111
2020-2021	4	6	-2	479	119	30	5	633	352	281
2021-2022	13	6	7	181	445	3	22	651	583	68
2022-2023	2	7	-5	263	59	2	4	328	638	-310
Average	6	7	-1	282	181	15	10	488	536	-47









MBR0065 Page 2 of 2 6/14/2024 0:45:30AM