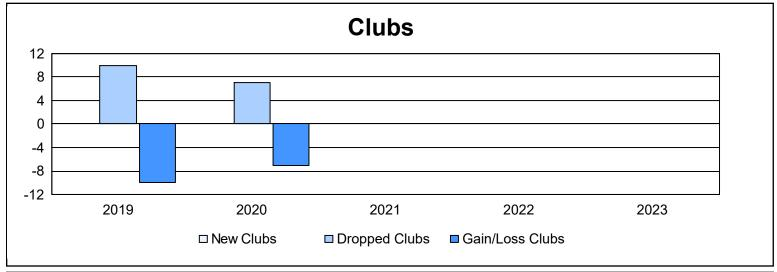
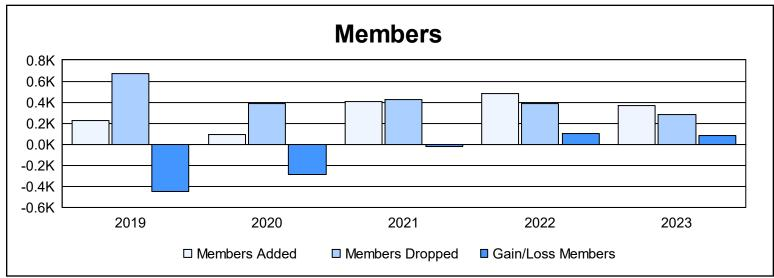
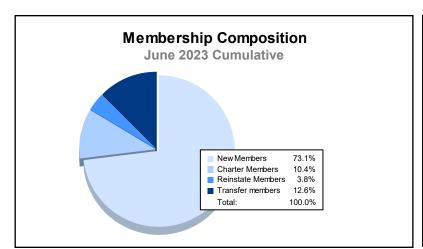
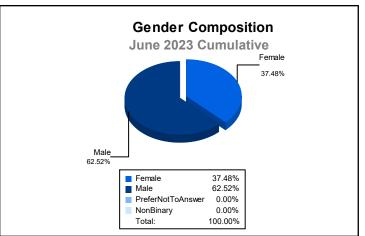
District 387 As of June 2023 Cumulative

Year	New Clubs	Dropped Clubs	Gain/ Loss Clubs	New Members	Charter Members	Reinstate Members	Transfer Members	Total Member Added	Total Members Dropped	Gain/ Loss Members
2018-2019	0	10	-10	114	57	36	18	225	671	-446
2019-2020	0	7	-7	0	44	49	3	96	384	-288
2020-2021	0	0	0	278	49	47	34	408	426	-18
2021-2022	0	0	0	282	76	71	55	484	384	100
2022-2023	0	0	0	266	38	14	46	364	285	79
Average	0	3	-3	188	53	43	31	315	430	-115









MBR0065 Page 2 of 2 6/14/2024 0:46:51AM