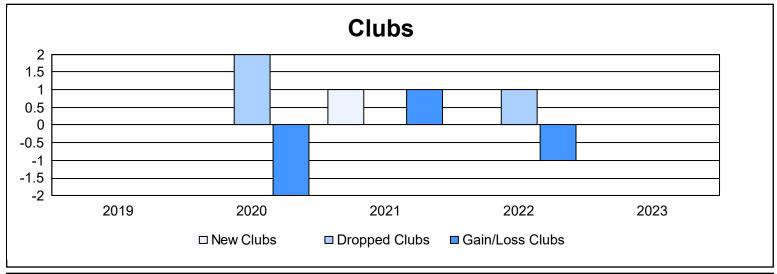
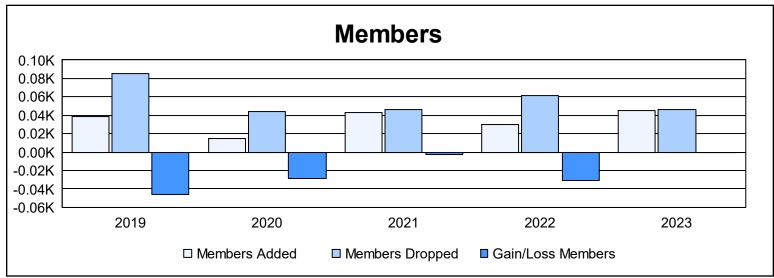
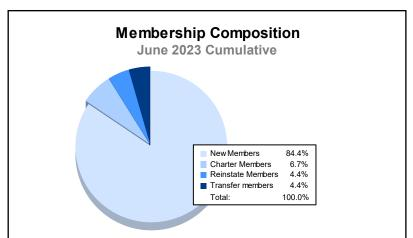
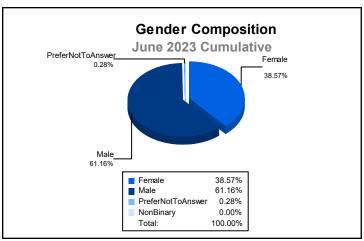
District 39 E As of June 2023 Cumulative

Year	New Clubs	Dropped Clubs	Gain/ Loss Clubs	New Members	Charter Members	Reinstate Members	Transfer Members	Total Member Added	Total Members Dropped	Gain/ Loss Members
2018-2019	0	0	0	30	0	8	1	39	85	-46
2019-2020	0	2	-2	14	0	1	0	15	44	-29
2020-2021	1	0	1	16	23	4	0	43	46	-3
2021-2022	0	1	-1	28	0	1	1	30	61	-31
2022-2023	0	0	0	38	3	2	2	45	46	-1
Average	0	1	0	25	5	3	1	34	56	-22









MBR0065 Page 2 of 2 6/14/2024 0:45:09AM