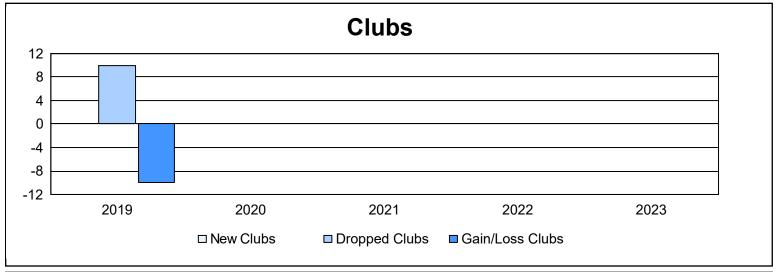
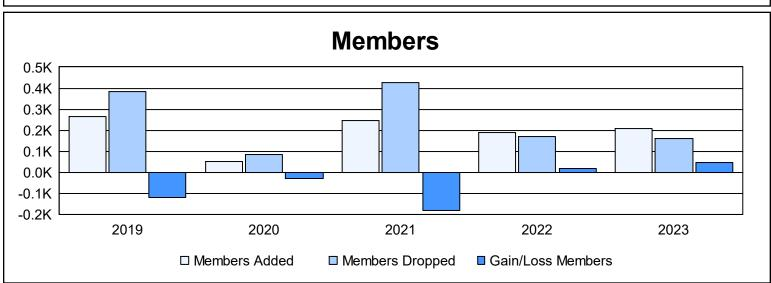
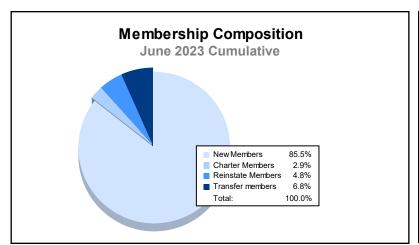
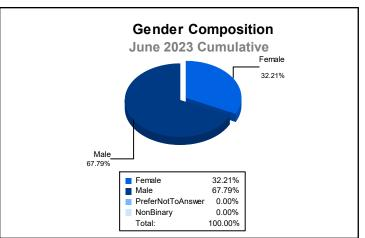
District 394 As of June 2023 Cumulative

Year	New Clubs	Dropped Clubs	Gain/ Loss Clubs	New Members	Charter Members	Reinstate Members	Transfer Members	Total Member Added	Total Members Dropped	Gain/ Loss Members
2018-2019	0	10	-10	119	98	32	16	265	383	-118
2019-2020	0	0	0	10	23	8	12	53	83	-30
2020-2021	0	0	0	187	17	8	33	245	428	-183
2021-2022	0	0	0	150	7	16	17	190	171	19
2022-2023	0	0	0	177	6	10	14	207	160	47
Average	0	2	-2	129	30	15	18	192	245	-53









MBR0065 Page 2 of 2 6/14/2024 0:47:11AM