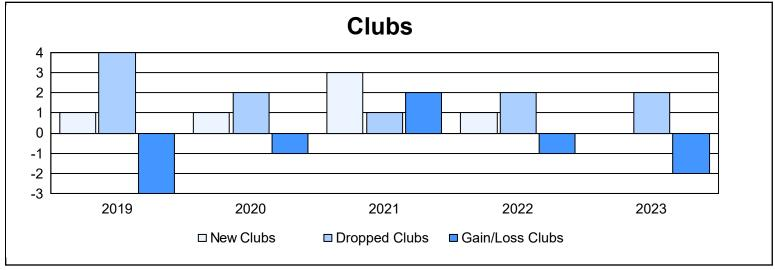
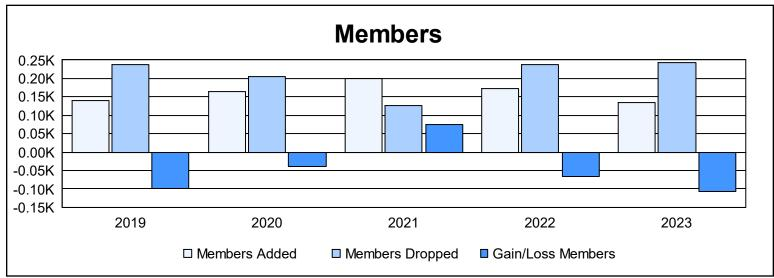
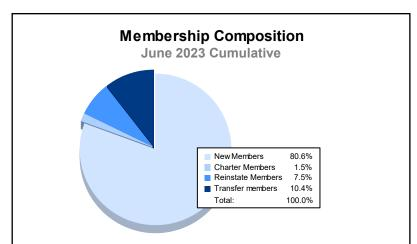
District 4 C3

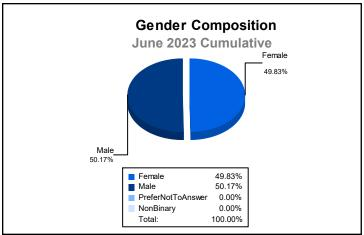
As of June 2023 Cumulative

| Year | New Clubs | Dropped Clubs | Gain/ Loss Clubs | New Members | Charter Members | Reinstate Members | Transfer Members | Total Member Added | Total Members Dropped | Gain/ Loss Members |
|-----------|--------------|------------------|------------------------|----------------|--------------------|----------------------|---------------------|--------------------------|-----------------------------|--------------------------|
| 2018-2019 | 1 | 4 | -3 | 86 | 21 | 19 | 13 | 139 | 239 | -100 |
| 2019-2020 | 1 | 2 | -1 | 87 | 41 | 13 | 24 | 165 | 205 | -40 |
| 2020-2021 | 3 | 1 | 2 | 104 | 86 | 6 | 5 | 201 | 126 | 75 |
| 2021-2022 | 1 | 2 | -1 | 110 | 41 | 9 | 13 | 173 | 239 | -66 |
| 2022-2023 | 0 | 2 | -2 | 108 | 2 | 10 | 14 | 134 | 242 | -108 |
| Average | 1 | 2 | -1 | 99 | 38 | 11 | 14 | 162 | 210 | -48 |









MBR0065 Page 2 of 2 6/14/2024 0:45:15AM