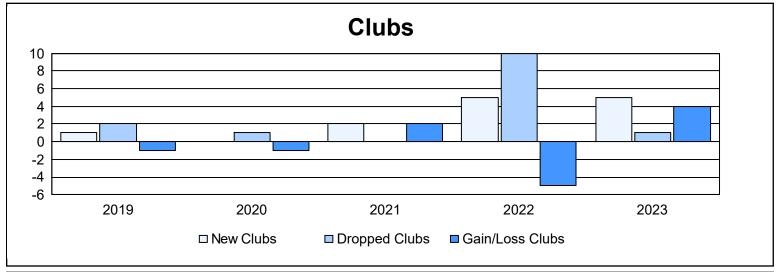
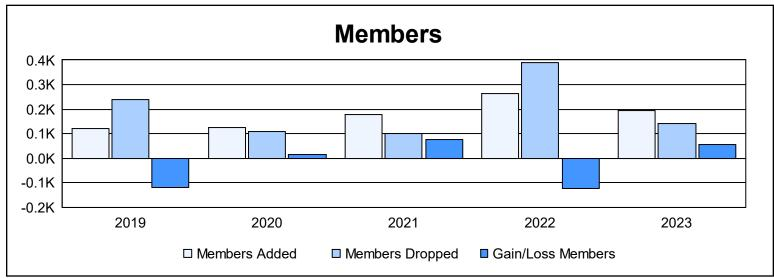
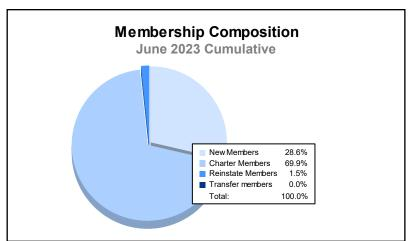
District 411 C

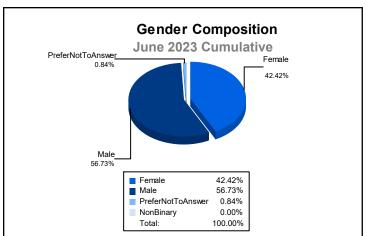
As of June 2023 Cumulative

Year	New Clubs	Dropped Clubs	Gain/ Loss Clubs	New Members	Charter Members	Reinstate Members	Transfer Members	Total Member Added	Total Members Dropped	Gain/ Loss Members
2018-2019	1	2	-1	83	32	5	1	121	239	-118
2019-2020	0	1	-1	104	11	5	5	125	109	16
2020-2021	2	0	2	88	48	39	2	177	99	78
2021-2022	5	10	-5	97	136	22	10	265	388	-123
2022-2023	5	1	4	56	137	3	0	196	141	55
Average	3	3	0	86	73	15	4	177	195	-18









MBR0065 Page 2 of 2 6/14/2024 0:47:08AM