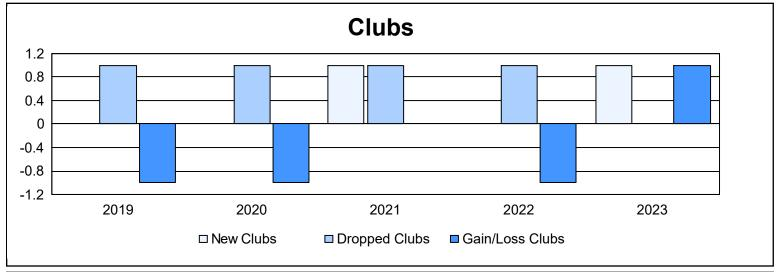
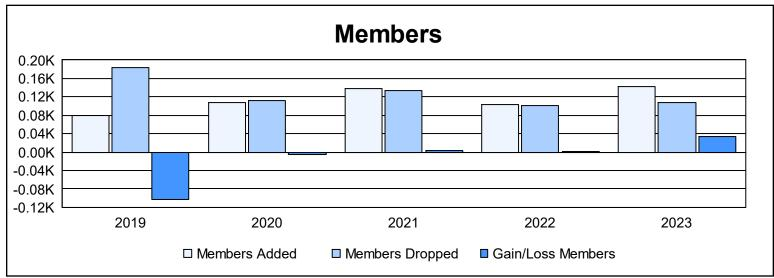
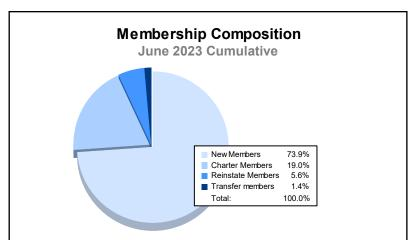
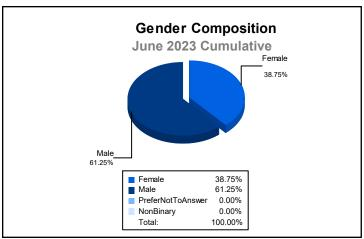
District 5 NW As of June 2023 Cumulative

Year	New Clubs	Dropped Clubs	Gain/ Loss Clubs	New Members	Charter Members	Reinstate Members	Transfer Members	Total Member Added	Total Members Dropped	Gain/ Loss Members
2018-2019	0	1	-1	69	0	4	7	80	184	-104
2019-2020	0	1	-1	94	1	6	7	108	113	-5
2020-2021	1	1	0	91	33	0	13	137	134	3
2021-2022	0	1	-1	93	4	2	4	103	101	2
2022-2023	1	0	1	105	27	8	2	142	108	34
Average	0	1	0	90	13	4	7	114	128	-14









MBR0065 Page 2 of 2 6/14/2024 0:45:18AM