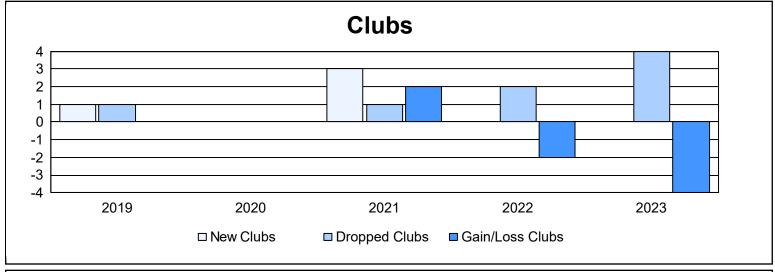
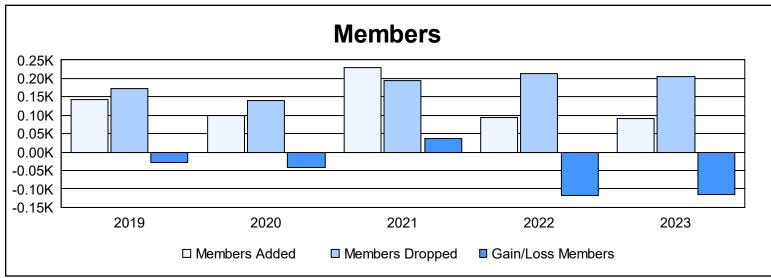
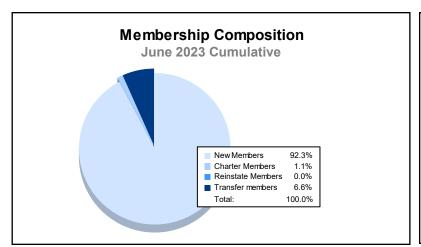
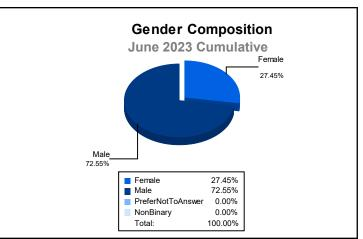
District 5 SKS As of June 2023 Cumulative

Year	New Clubs	Dropped Clubs	Gain/ Loss Clubs	New Members	Charter Members	Reinstate Members	Transfer Members	Total Member Added	Total Members Dropped	Gain/ Loss Members
2018-2019	1	1	0	115	24	3	1	143	172	-29
2019-2020	0	0	0	89	0	2	7	98	141	-43
2020-2021	3	1	2	134	87	3	5	229	193	36
2021-2022	0	2	-2	80	2	4	7	93	212	-119
2022-2023	0	4	-4	84	1	0	6	91	205	-114
Average	1	2	-1	100	23	2	5	131	185	-54









MBR0065 Page 2 of 2 6/14/2024 0:46:28AM