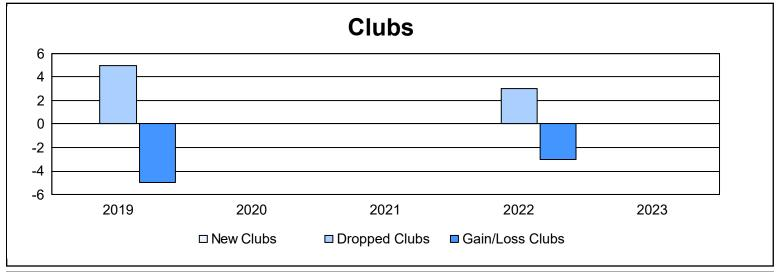
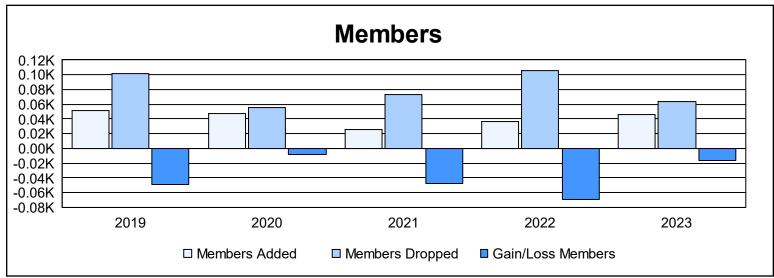
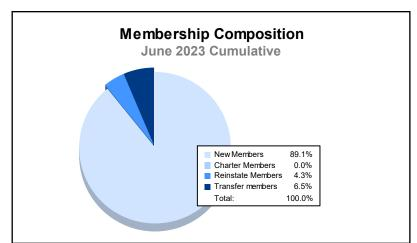
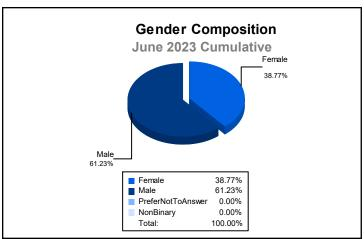
District 6 SE As of June 2023 Cumulative

Year	New Clubs	Dropped Clubs	Gain/ Loss Clubs	New Members	Charter Members	Reinstate Members	Transfer Members	Total Member Added	Total Members Dropped	Gain/ Loss Members
2018-2019	0	5	-5	44	0	4	4	52	101	-49
2019-2020	0	0	0	37	0	9	1	47	55	-8
2020-2021	0	0	0	17	0	4	4	25	73	-48
2021-2022	0	3	-3	35	0	0	2	37	106	-69
2022-2023	0	0	0	41	0	2	3	46	63	-17
Average	0	2	-2	35	0	4	3	41	80	-38









MBR0065 Page 2 of 2 6/14/2024 0:44:44AM