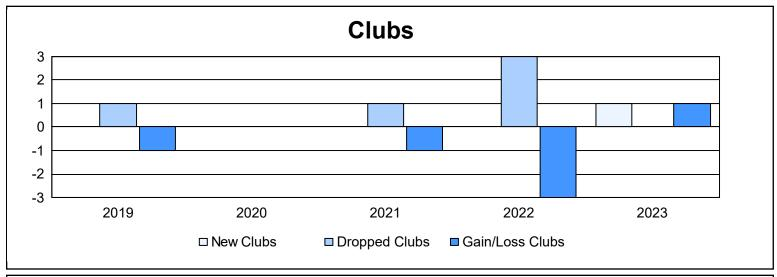
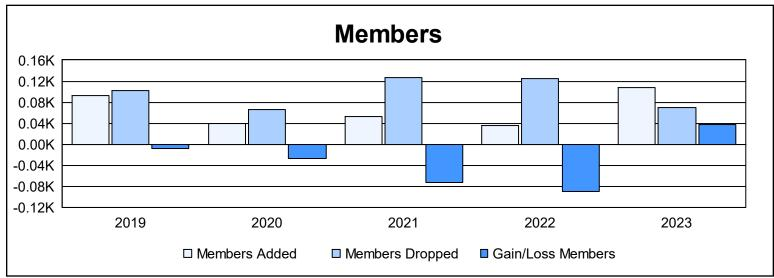
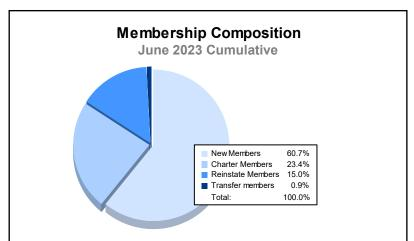
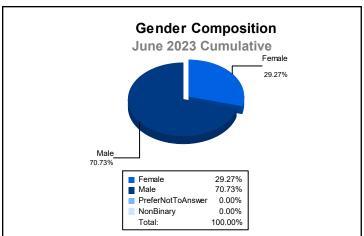
District 8 N As of June 2023 Cumulative

Year	New Clubs	Dropped Clubs	Gain/ Loss Clubs	New Members	Charter Members	Reinstate Members	Transfer Members	Total Member Added	Total Members Dropped	Gain/ Loss Members
2018-2019	0	1	-1	88	1	3	1	93	102	-9
2019-2020	0	0	0	36	0	2	1	39	66	-27
2020-2021	0	1	-1	50	0	3	0	53	126	-73
2021-2022	0	3	-3	32	0	2	1	35	124	-89
2022-2023	1	0	1	65	25	16	1	107	69	38
Average	0	1	-1	54	5	5	1	65	97	-32









MBR0065 Page 2 of 2 6/14/2024 0:44:42AM