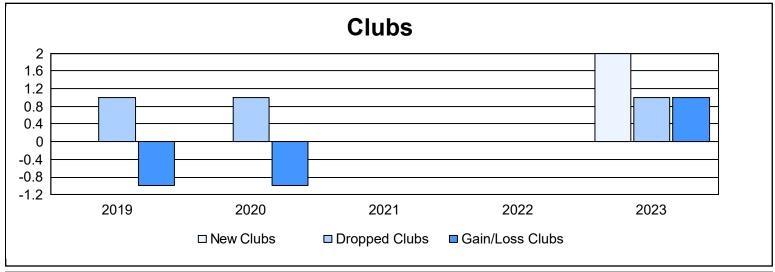
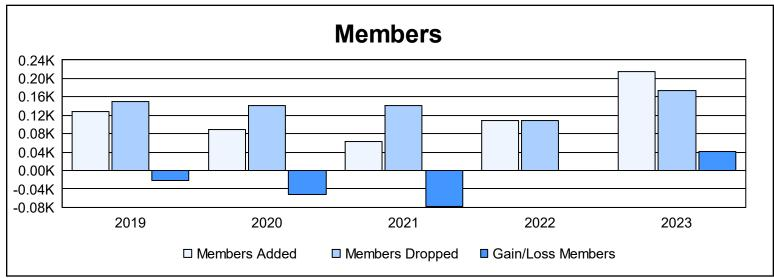
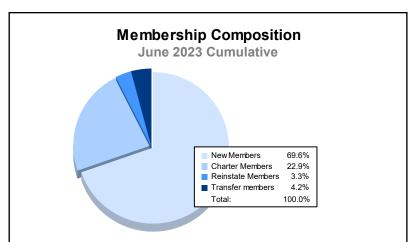
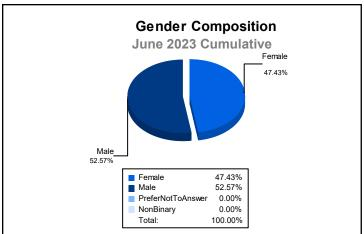
District A 5 As of June 2023 Cumulative

| Year | New Clubs | Dropped Clubs | Gain/ Loss Clubs | New Members | Charter Members | Reinstate Members | Transfer Members | Total Member Added | Total Members Dropped | Gain/ Loss Members |
|-----------|--------------|------------------|------------------------|----------------|--------------------|----------------------|---------------------|--------------------------|-----------------------------|--------------------------|
| 2018-2019 | 0 | 1 | -1 | 108 | 0 | 9 | 11 | 128 | 149 | -21 |
| 2019-2020 | 0 | 1 | -1 | 76 | 1 | 4 | 9 | 90 | 142 | -52 |
| 2020-2021 | 0 | 0 | 0 | 53 | 1 | 4 | 5 | 63 | 142 | -79 |
| 2021-2022 | 0 | 0 | 0 | 96 | 1 | 5 | 7 | 109 | 108 | 1 |
| 2022-2023 | 2 | 1 | 1 | 149 | 49 | 7 | 9 | 214 | 173 | 41 |
| Average | 0 | 1 | 0 | 96 | 10 | 6 | 8 | 121 | 143 | -22 |









MBR0065 Page 2 of 2 6/14/2024 0:45:04AM