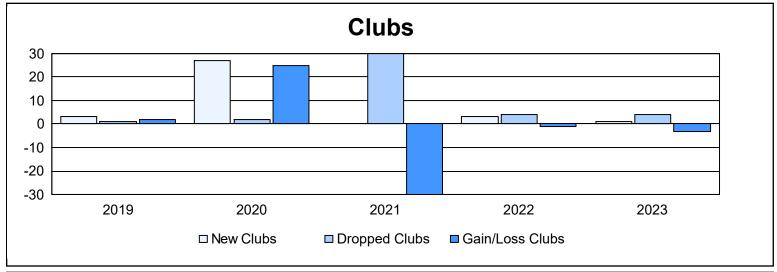
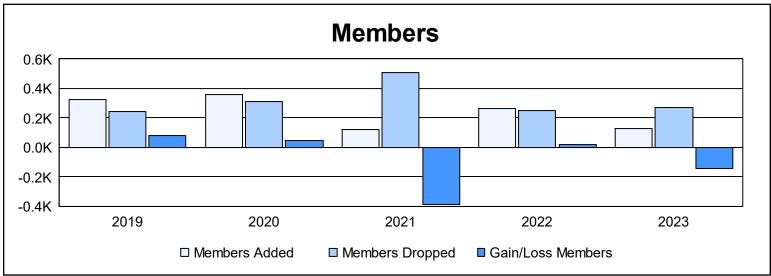
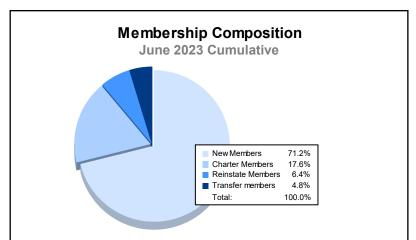
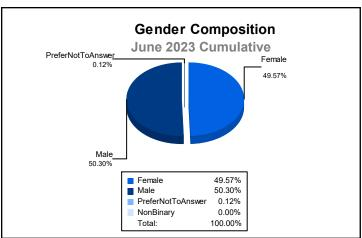
District B 5 As of June 2023 Cumulative

Year	New Clubs	Dropped Clubs	Gain/ Loss Clubs	New Members	Charter Members	Reinstate Members	Transfer Members	Total Member Added	Total Members Dropped	Gain/ Loss Members
2018-2019	3	1	2	249	71	4	3	327	245	82
2019-2020	27	2	25	118	233	10	0	361	311	50
2020-2021	0	30	-30	101	8	4	7	120	506	-386
2021-2022	3	4	-1	164	78	21	3	266	248	18
2022-2023	1	4	-3	89	22	8	6	125	271	-146
Average	7	8	-1	144	82	9	4	240	316	-76









MBR0065 Page 2 of 2 6/14/2024 0:44:26AM