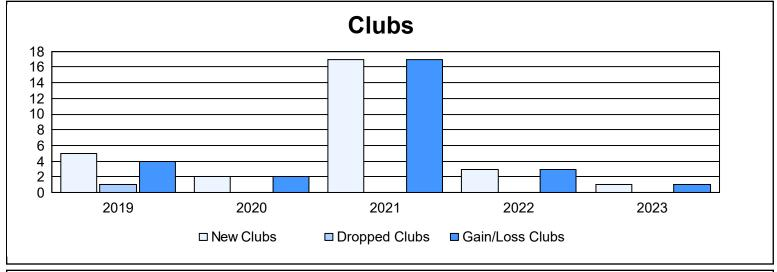
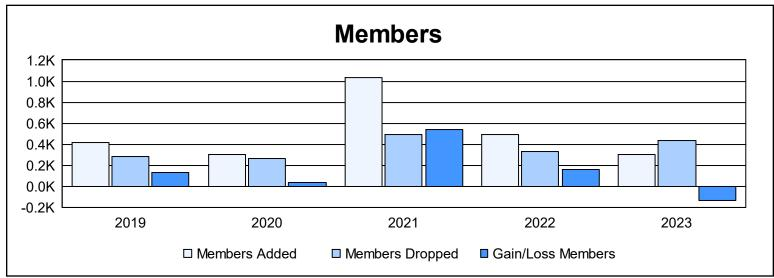
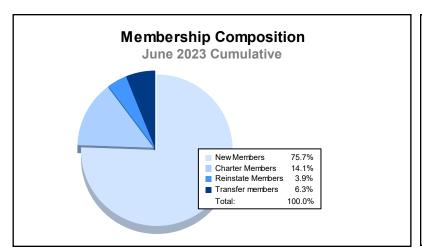
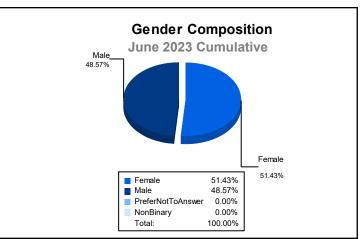
District D 1 As of June 2023 Cumulative

Year	New Clubs	Dropped Clubs	Gain/ Loss Clubs	New Members	Charter Members	Reinstate Members	Transfer Members	Total Member Added	Total Members Dropped	Gain/ Loss Members
2018-2019	5	1	4	230	148	21	21	420	287	133
2019-2020	2	0	2	202	63	20	13	298	265	33
2020-2021	17	0	17	424	573	16	18	1,031	494	537
2021-2022	3	0	3	350	120	8	17	495	331	164
2022-2023	1	0	1	230	43	12	19	304	435	-131
Average	6	0	5	287	189	15	18	510	362	147









MBR0065 Page 2 of 2 6/14/2024 0:44:20AM