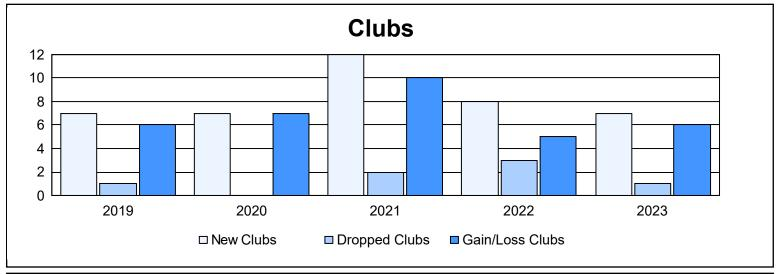
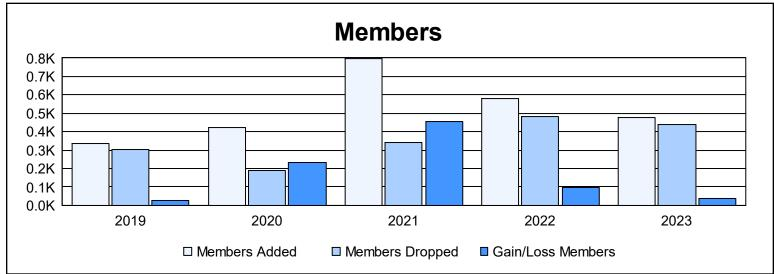
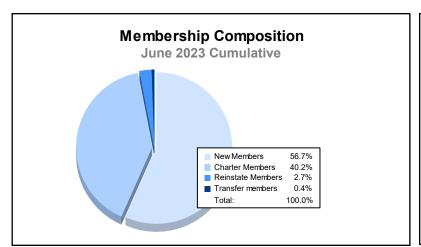
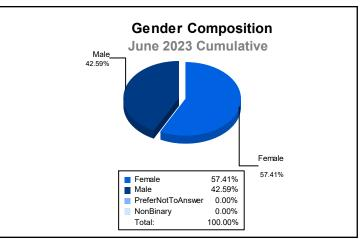
District D 6 As of June 2023 Cumulative

Year	New Clubs	Dropped Clubs	Gain/ Loss Clubs	New Members	Charter Members	Reinstate Members	Transfer Members	Total Member Added	Total Members Dropped	Gain/ Loss Members
2018-2019	7	1	6	151	165	15	2	333	305	28
2019-2020	7	0	7	207	211	3	0	421	187	234
2020-2021	12	2	10	455	320	17	5	797	342	455
2021-2022	8	3	5	328	228	12	11	579	484	95
2022-2023	7	1	6	271	192	13	2	478	441	37
Average	8	1	7	282	223	12	4	522	352	170









MBR0065 Page 2 of 2 6/14/2024 0:44:22AM