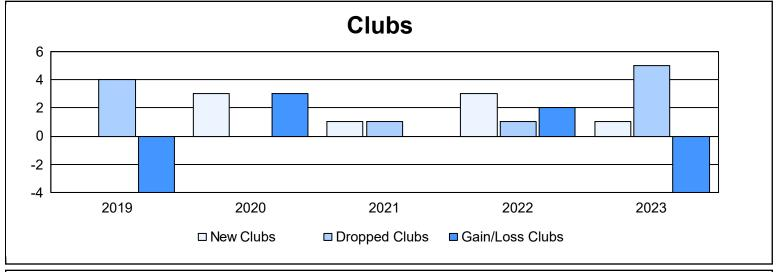
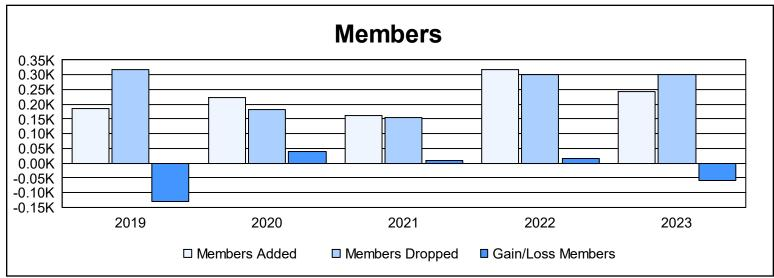
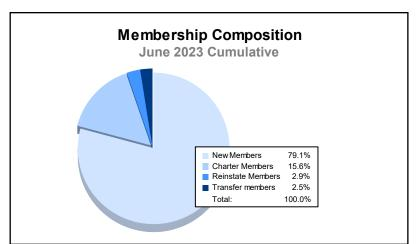
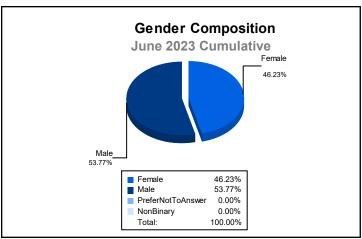
District LD 1 As of June 2023 Cumulative

Year	New Clubs	Dropped Clubs	Gain/ Loss Clubs	New Members	Charter Members	Reinstate Members	Transfer Members	Total Member Added	Total Members Dropped	Gain/ Loss Members
2018-2019	0	4	-4	159	5	17	4	185	316	-131
2019-2020	3	0	3	137	79	5	3	224	183	41
2020-2021	1	1	0	132	26	4	1	163	154	9
2021-2022	3	1	2	206	100	2	9	317	300	17
2022-2023	1	5	-4	193	38	7	6	244	302	-58
Average	2	2	-1	165	50	7	5	227	251	-24









MBR0065 Page 2 of 2 6/14/2024 0:45:12AM