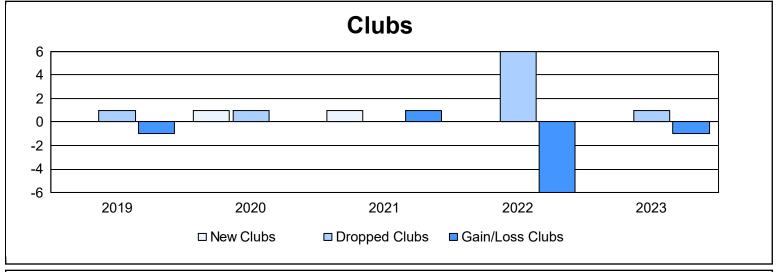
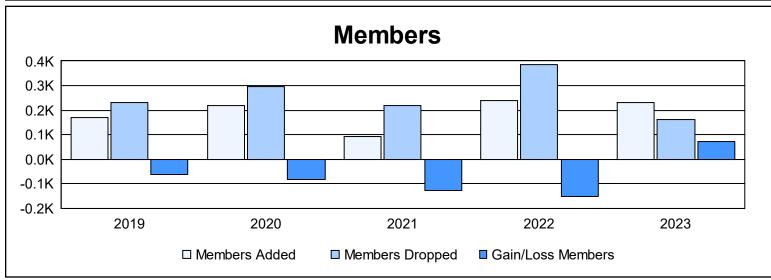
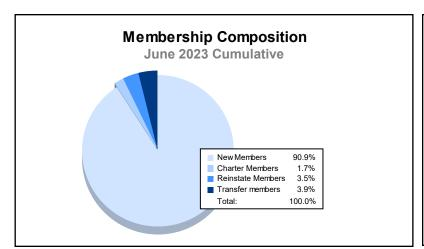
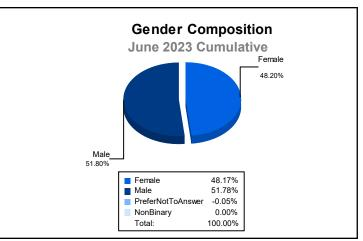
District LD 7 As of June 2023 Cumulative

Year	New Clubs	Dropped Clubs	Gain/ Loss Clubs	New Members	Charter Members	Reinstate Members	Transfer Members	Total Member Added	Total Members Dropped	Gain/ Loss Members
2018-2019	0	1	-1	166	3	0	2	171	232	-61
2019-2020	1	1	0	179	23	5	10	217	298	-81
2020-2021	1	0	1	55	28	5	3	91	218	-127
2021-2022	0	6	-6	144	16	61	16	237	387	-150
2022-2023	0	1	-1	210	4	8	9	231	160	71
Average	0	2	-1	151	15	16	8	189	259	-70









MBR0065 Page 2 of 2 6/14/2024 0:44:20AM