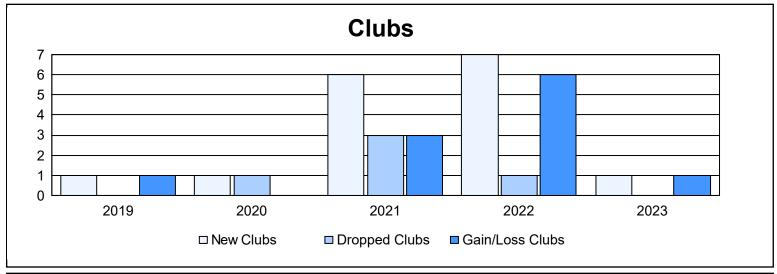
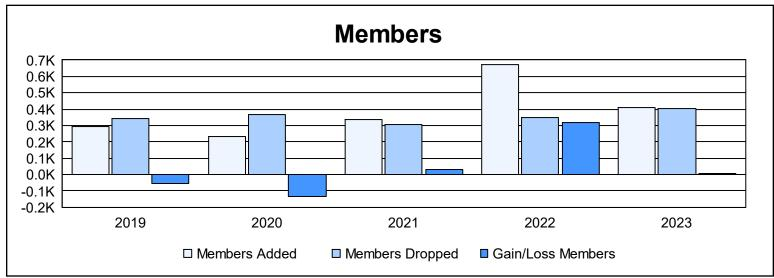
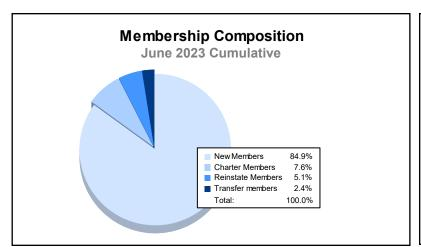
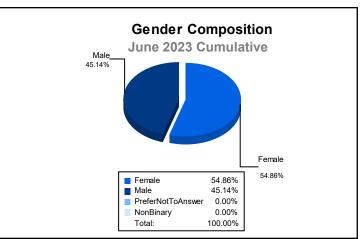
District LD 8 As of June 2023 Cumulative

Year	New Clubs	Dropped Clubs	Gain/ Loss Clubs	New Members	Charter Members	Reinstate Members	Transfer Members	Total Member Added	Total Members Dropped	Gain/ Loss Members
2018-2019	1	0	1	244	34	7	6	291	343	-52
2019-2020	1	1	0	177	28	11	18	234	366	-132
2020-2021	6	3	3	158	152	25	1	336	307	29
2021-2022	7	1	6	411	246	11	2	670	351	319
2022-2023	1	0	1	348	31	21	10	410	406	4
Average	3	1	2	268	98	15	7	388	355	34









MBR0065 Page 2 of 2 6/14/2024 0:44:24AM