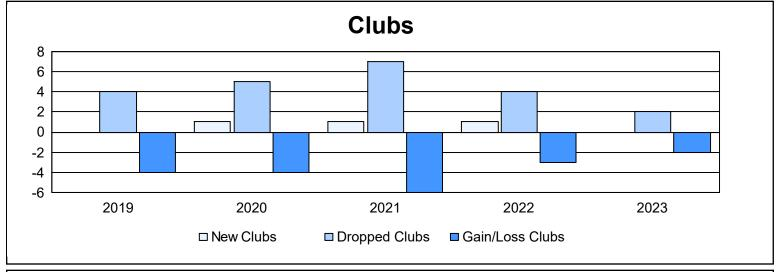
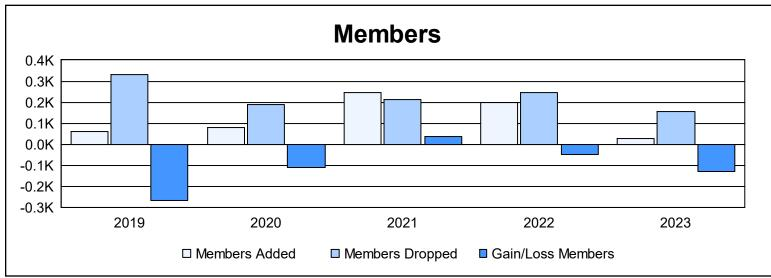
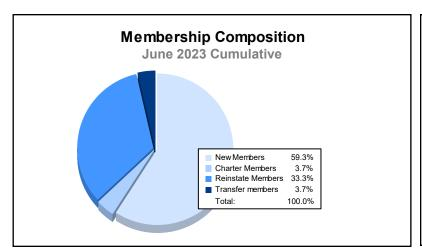
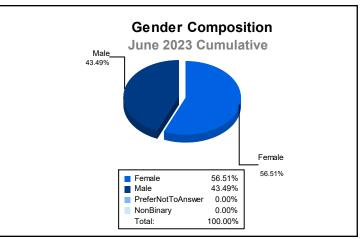
District O 1 As of June 2023 Cumulative

Year	New Clubs	Dropped Clubs	Gain/ Loss Clubs	New Members	Charter Members	Reinstate Members	Transfer Members	Total Member Added	Total Members Dropped	Gain/ Loss Members
2018-2019	0	4	-4	49	2	2	9	62	330	-268
2019-2020	1	5	-4	39	22	14	2	77	189	-112
2020-2021	1	7	-6	193	45	6	3	247	211	36
2021-2022	1	4	-3	112	33	50	4	199	247	-48
2022-2023	0	2	-2	16	1	9	1	27	156	-129
Average	1	4	-4	82	21	16	4	122	227	-104









MBR0065 Page 2 of 2 6/14/2024 0:45:04AM