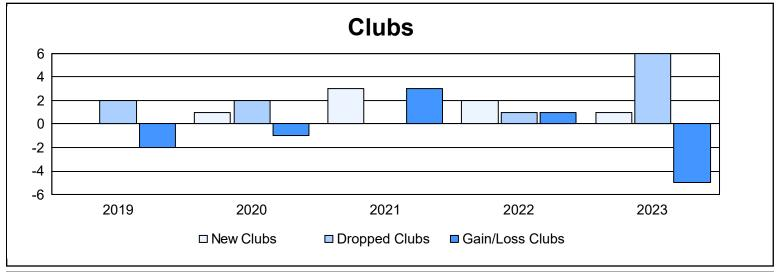
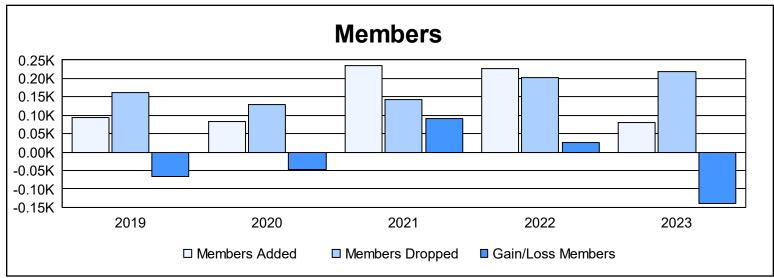
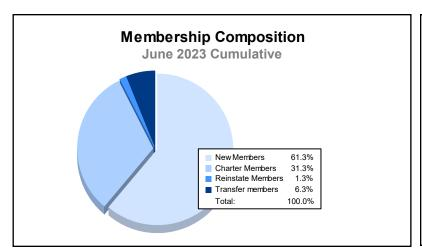
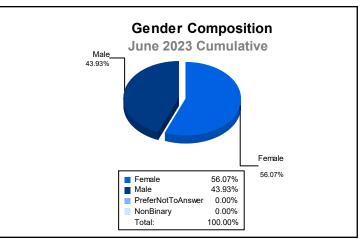
District T 1 As of June 2023 Cumulative

Year	New Clubs	Dropped Clubs	Gain/ Loss Clubs	New Members	Charter Members	Reinstate Members	Transfer Members	Total Member Added	Total Members Dropped	Gain/ Loss Members
2018-2019	0	2	-2	82	2	6	5	95	162	-67
2019-2020	1	2	-1	55	20	4	4	83	129	-46
2020-2021	3	0	3	129	63	43	0	235	144	91
2021-2022	2	1	1	147	53	22	5	227	202	25
2022-2023	1	6	-5	49	25	1	5	80	219	-139
Average	1	2	-1	92	33	15	4	144	171	-27









MBR0065 Page 2 of 2 6/14/2024 0:44:20AM