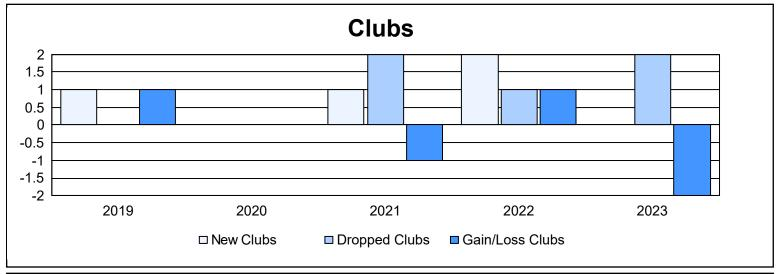
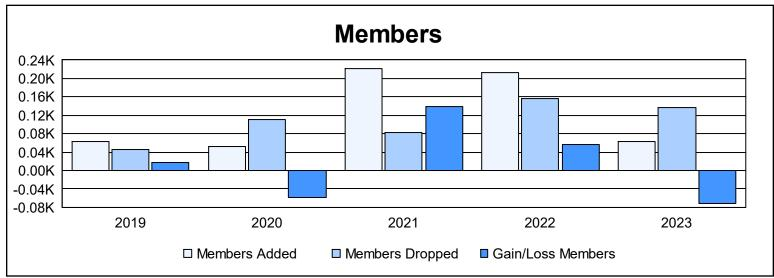
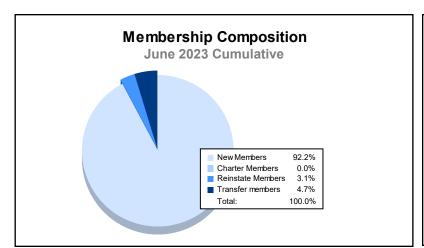
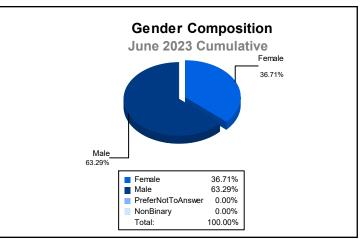
District T 3 As of June 2023 Cumulative

Year	New Clubs	Dropped Clubs	Gain/ Loss Clubs	New Members	Charter Members	Reinstate Members	Transfer Members	Total Member Added	Total Members Dropped	Gain/ Loss Members
2018-2019	1	0	1	41	20	3	0	64	46	18
2019-2020	0	0	0	46	0	2	3	51	110	-59
2020-2021	1	2	-1	189	28	2	3	222	82	140
2021-2022	2	1	1	154	40	13	6	213	157	56
2022-2023	0	2	-2	59	0	2	3	64	136	-72
Average	1	1	0	98	18	4	3	123	106	17









MBR0065 Page 2 of 2 6/14/2024 0:44:21AM