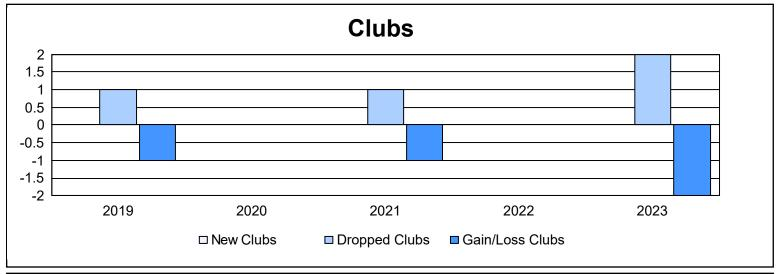
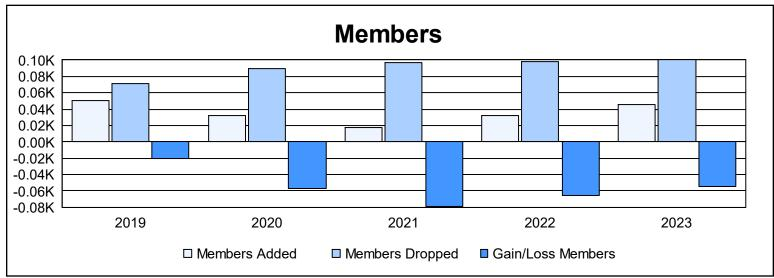
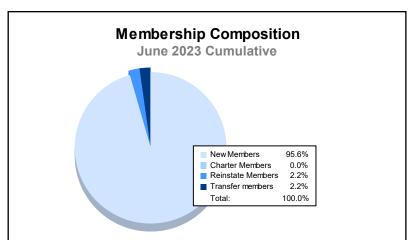
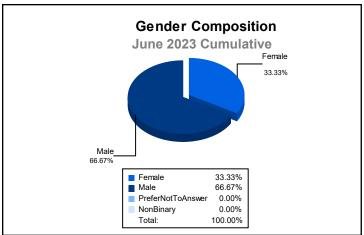
District U 4 As of June 2023 Cumulative

| Year | New Clubs | Dropped Clubs | Gain/ Loss Clubs | New Members | Charter Members | Reinstate Members | Transfer Members | Total Member Added | Total Members Dropped | Gain/ Loss Members |
|-----------|--------------|------------------|------------------------|----------------|--------------------|----------------------|---------------------|--------------------------|-----------------------------|--------------------------|
| 2018-2019 | 0 | 1 | -1 | 47 | 0 | 3 | 1 | 51 | 71 | -20 |
| 2019-2020 | 0 | 0 | 0 | 25 | 0 | 5 | 2 | 32 | 89 | -57 |
| 2020-2021 | 0 | 1 | -1 | 16 | 0 | 2 | 0 | 18 | 97 | -79 |
| 2021-2022 | 0 | 0 | 0 | 27 | 0 | 3 | 2 | 32 | 98 | -66 |
| 2022-2023 | 0 | 2 | -2 | 43 | 0 | 1 | 1 | 45 | 100 | -55 |
| Average | 0 | 1 | -1 | 32 | 0 | 3 | 1 | 36 | 91 | -55 |









MBR0065 Page 2 of 2 6/14/2024 0:44:44AM