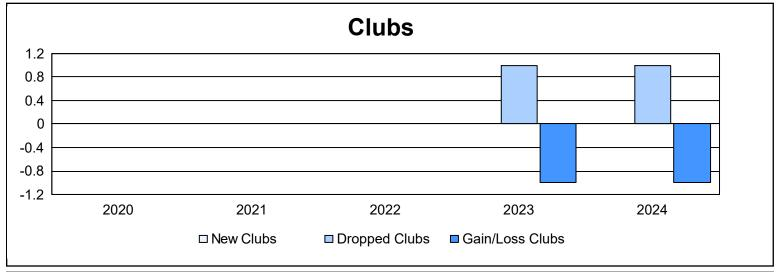
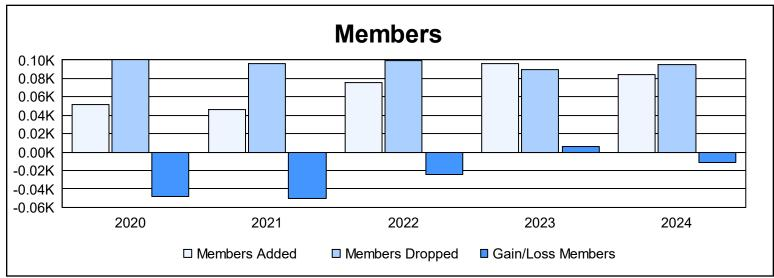
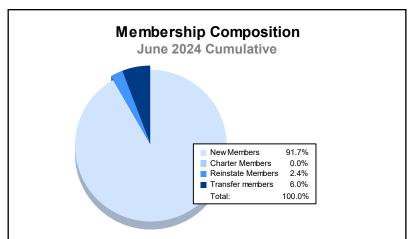
District 1 F

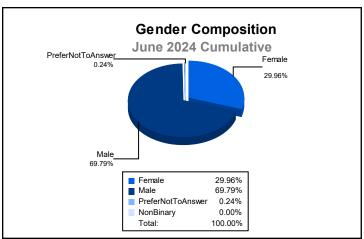
As of June 2024 Cumulative

Year	New Clubs	Dropped Clubs	Gain/ Loss Clubs	New Members	Charter Members	Reinstate Members	Transfer Members	Total Member Added	Total Members Dropped	Gain/ Loss Members
2019-2020	0	0	0	43	1	2	6	52	100	-48
2020-2021	0	0	0	35	0	7	4	46	96	-50
2021-2022	0	0	0	68	1	2	4	75	99	-24
2022-2023	0	1	-1	87	0	6	3	96	90	6
2023-2024	0	1	-1	77	0	2	5	84	95	-11
Average	0	0	0	62	0	4	4	71	96	-25









MBR0065 Page 2 of 2 10/10/2024 2:19:42PM