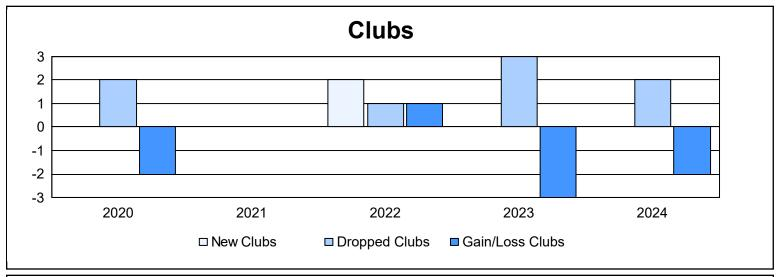
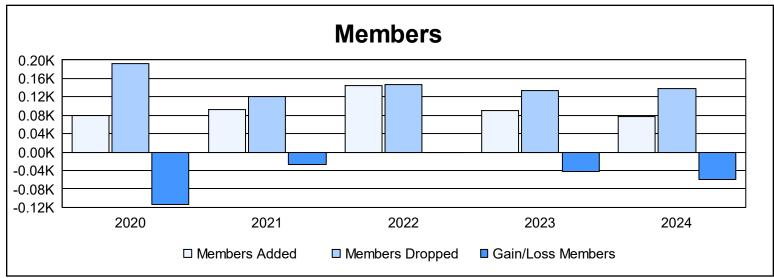
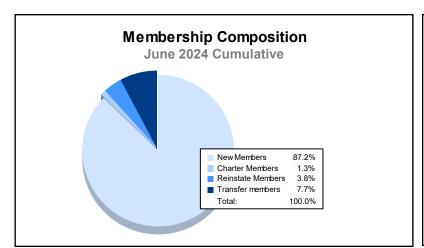
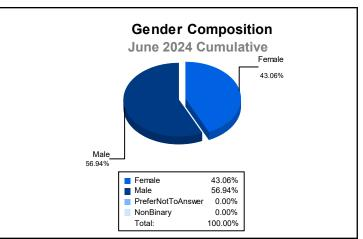
District 12 N As of June 2024 Cumulative

Year	New Clubs	Dropped Clubs	Gain/ Loss Clubs	New Members	Charter Members	Reinstate Members	Transfer Members	Total Member Added	Total Members Dropped	Gain/ Loss Members
2019-2020	0	2	-2	62	2	3	13	80	193	-113
2020-2021	0	0	0	83	0	3	7	93	120	-27
2021-2022	2	1	1	88	47	5	5	145	146	-1
2022-2023	0	3	-3	84	0	3	4	91	133	-42
2023-2024	0	2	-2	68	1	3	6	78	137	-59
Average	0	2	-1	77	10	3	7	97	146	-48









MBR0065 Page 2 of 2 10/10/2024 2:21:57PM