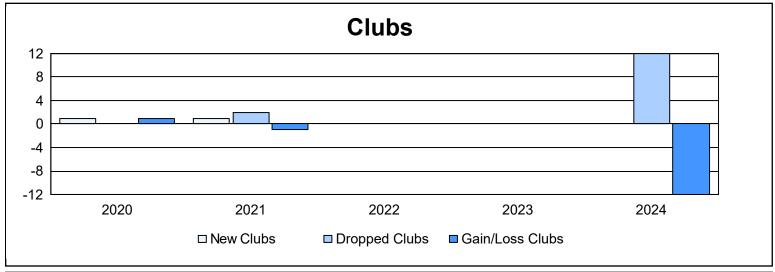
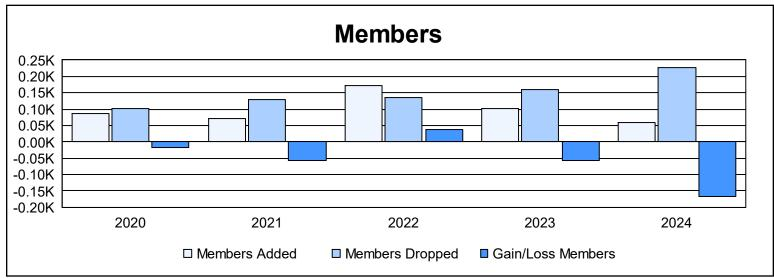
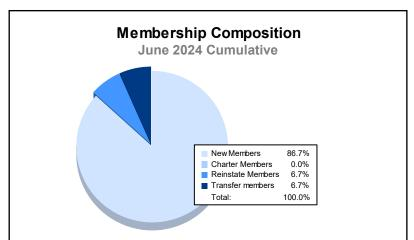
District 12 S

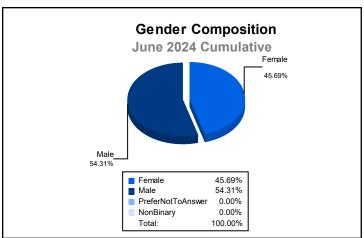
As of June 2024 Cumulative

Year	New Clubs	Dropped Clubs	Gain/ Loss Clubs	New Members	Charter Members	Reinstate Members	Transfer Members	Total Member Added	Total Members Dropped	Gain/ Loss Members
2019-2020	1	0	1	44	31	3	8	86	102	-16
2020-2021	1	2	-1	58	7	4	3	72	130	-58
2021-2022	0	0	0	150	15	4	4	173	134	39
2022-2023	0	0	0	92	0	4	6	102	159	-57
2023-2024	0	12	-12	52	0	4	4	60	226	-166
Average	0	3	-2	79	11	4	5	99	150	-52









MBR0065 Page 2 of 2 10/10/2024 2:19:49PM