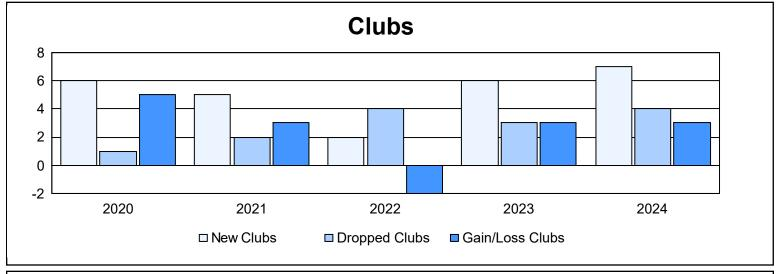
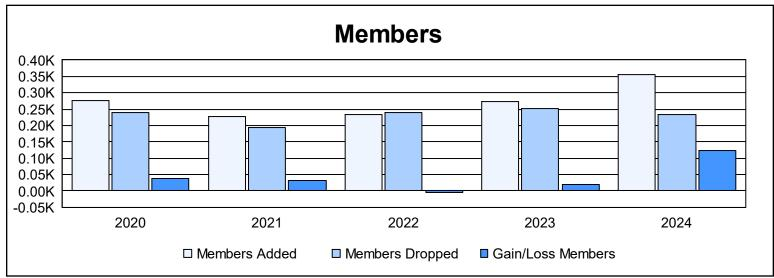
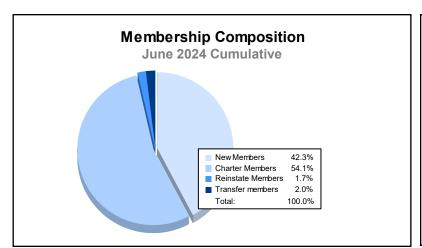
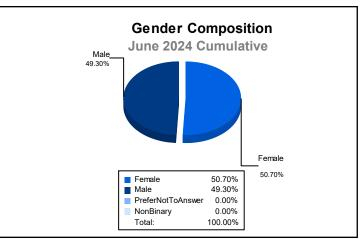
District 124 As of June 2024 Cumulative

Year	New Clubs	Dropped Clubs	Gain/ Loss Clubs	New Members	Charter Members	Reinstate Members	Transfer Members	Total Member Added	Total Members Dropped	Gain/ Loss Members
2019-2020	6	1	5	111	156	7	2	276	239	37
2020-2021	5	2	3	99	121	6	0	226	193	33
2021-2022	2	4	-2	151	65	7	10	233	239	-6
2022-2023	6	3	3	111	128	20	13	272	251	21
2023-2024	7	4	3	150	192	6	7	355	232	123
Average	5	3	2	124	132	9	6	272	231	42









MBR0065 Page 2 of 2 10/10/2024 2:19:54PM