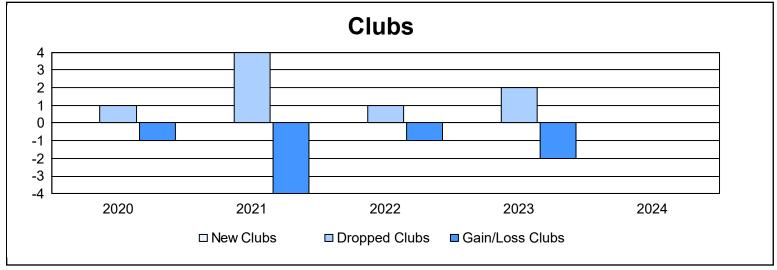
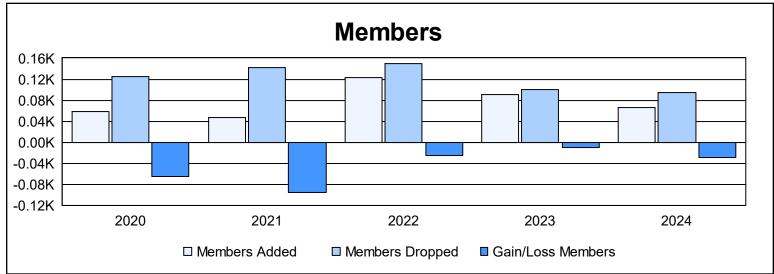
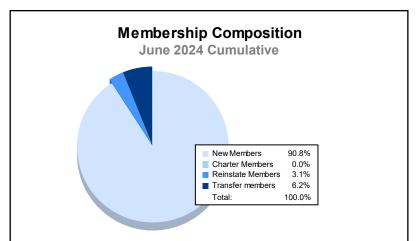
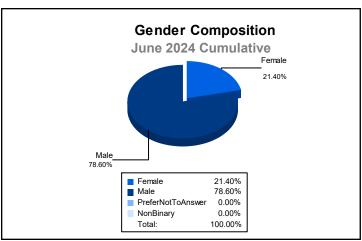
District 13 OH1 As of June 2024 Cumulative

Year	New Clubs	Dropped Clubs	Gain/ Loss Clubs	New Members	Charter Members	Reinstate Members	Transfer Members	Total Member Added	Total Members Dropped	Gain/ Loss Members
2019-2020	0	1	-1	53	0	5	1	59	124	-65
2020-2021	0	4	-4	36	3	4	3	46	141	-95
2021-2022	0	1	-1	118	0	1	4	123	149	-26
2022-2023	0	2	-2	83	3	1	4	91	101	-10
2023-2024	0	0	0	59	0	2	4	65	95	-30
Average	0	2	-2	70	1	3	3	77	122	-45









MBR0065 Page 2 of 2 10/10/2024 2:20:10PM