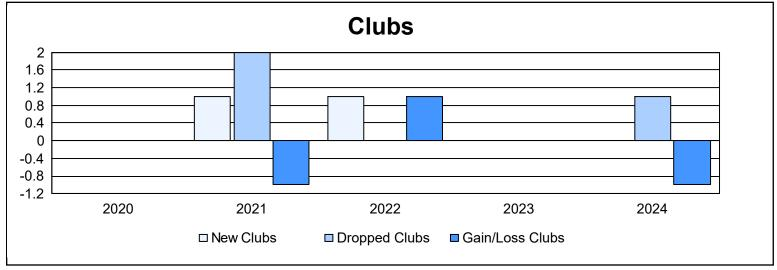
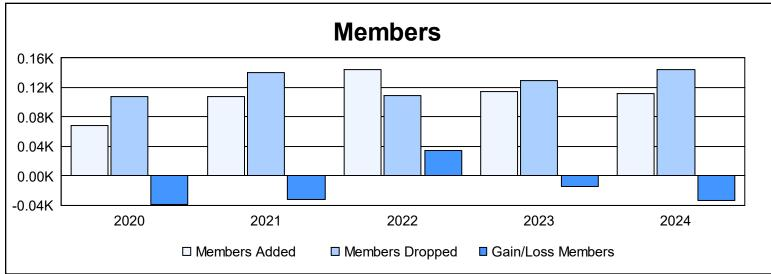
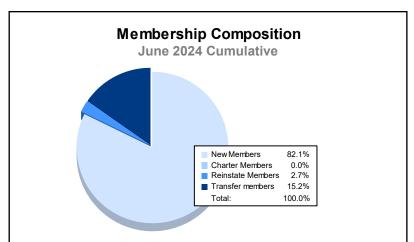
District 14 C

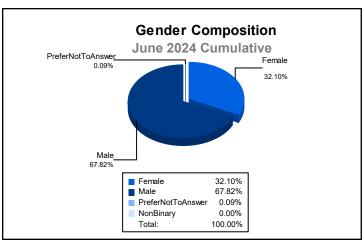
As of June 2024 Cumulative

Year	New Clubs	Dropped Clubs	Gain/ Loss Clubs	New Members	Charter Members	Reinstate Members	Transfer Members	Total Member Added	Total Members Dropped	Gain/ Loss Members
2019-2020	0	0	0	55	2	5	7	69	108	-39
2020-2021	1	2	-1	59	40	5	4	108	140	-32
2021-2022	1	0	1	110	27	2	5	144	109	35
2022-2023	0	0	0	106	2	2	5	115	130	-15
2023-2024	0	1	-1	92	0	3	17	112	145	-33
Average	0	1	0	84	14	3	8	110	126	-17









MBR0065 Page 2 of 2 10/10/2024 2:20:20PM